



Journal of Fish Biology (2015) **87**, 1489–1523 doi:10.1111/jfb.12839, available online at wileyonlinelibrary.com

Reef sharks: recent advances in ecological understanding to inform conservation

G. J. Osgood and J. K. Baum*

Department of Biology, University of Victoria, P. O. Box 1700 STN CSC, Victoria, BC, V8W 2Y2, Canada

Sharks are increasingly being recognized as important members of coral-reef communities, but their overall conservation status remains uncertain. Nine of the 29 reef-shark species are designated as data deficient in the IUCN Red List, and three-fourths of reef sharks had unknown population trends at the time of their assessment. Fortunately, reef-shark research is on the rise. This new body of research demonstrates reef sharks' high site restriction, fidelity and residency on coral reefs, their broad trophic roles connecting reef communities and their high population genetic structure, all information that should be useful for their management and conservation. Importantly, recent studies on the abundance and population trends of the three classic carcharhinid reef sharks (grey reef shark Carcharhinus amblyrhynchos, blacktip reef shark Carcharhinus melanopterus and whitetip reef shark Triaenodon obesus) may contribute to reassessments identifying them as more vulnerable than currently realized. Because over half of the research effort has focused on only these three reef sharks and the nurse shark Ginglymostoma cirratum in only a few locales, there remain large taxonomic and geographic gaps in reef-shark knowledge. As such, a large portion of reef-shark biodiversity remains uncharacterized despite needs for targeted research identified in their red list assessments. A research agenda for the future should integrate abundance, life history, trophic ecology, genetics, habitat use and movement studies, and expand the breadth of such research to understudied species and localities, in order to better understand the conservation requirements of these species and to motivate effective conservation solutions.

© 2015 The Fisheries Society of the British Isles

Key words: grey reef shark; IUCN Red List; movement; nurse shark; trends in population abundance; trophic ecology.

INTRODUCTION

Sharks are large predators on coral reefs, and yet these species, and their ecological role in these ecosystems, were often overlooked until recently. For example, neither Sale's (1991) classic book nor the follow-up edition (Sale, 2006) make any mention of sharks. This might be attributed to the long exploitation history on coral reefs, which resulted in the virtual elimination of these predators on many coral reefs around the world long before modern scientific studies were conducted in these ecosystems (Jackson *et al.*, 2001; Pandolfi *et al.*, 2003). Coral reefs are, however, used by a variety of shark species (White & Sommerville, 2010) and they form critical habitat for those sharks that remain resident on reefs throughout their life cycle, here termed reef

*Author to whom correspondence should be addressed. Tel.: +1 250 721 7146; email: baum@uvic.ca

sharks. Fishing surveys on the Great Barrier Reef, Australia, for example, have found that most surveyed shark species occurred at or near reefs, particularly at sites with hard-coral cover, emphasizing the importance of coral-reef habitat to these species (Chin *et al.*, 2012; Espinoza *et al.*, 2014). Scientific research focused on reef sharks has increased substantially in the past few decades, and along with growing recognition of the importance of these species there is also recognition that they face many threats. Most notably, as coral reefs have been degraded over the past century, reef sharks have continued to face exploitation pressure and habitat loss (Jackson *et al.*, 2001; Pandolfi *et al.*, 2003; Bellwood *et al.*, 2004; Hoegh-Guldberg *et al.*, 2007; Sandin *et al.*, 2008). Recently, climate change has also been postulated to pose an additional threat to these species through effects on physiology and the suitability of coral-reef habitat (Chin *et al.*, 2010).

Directed research effort is required to ensure the design and implementation of effective conservation measures that encompass the suite of reef-shark diversity. The IUCN Red List is the primary tool used to define global shark extinction risk and conservation statuses, and has been important for shark conservation, as evidenced by the recent CITES listings of five shark species listed as vulnerable and endangered by the Red List (Vincent *et al.*, 2014; CITES, 2015). Up to date knowledge of reef-shark diversity, ecology and population statuses is critical for conservation prioritization, and as such, the current ability of reef-shark research to serve as aids for conservation needs to be assessed. This review (1) presents the first synthesis of the scientific literature on reef sharks focusing specifically on ecological research, (2) assesses the extent to which current knowledge may contribute to IUCN Red List evaluations and (3) identifies gaps in reef-shark research and suggests priority research directions to foster reef-shark conservation.

METHODS

Reef sharks were defined as those species that use shallow tropical coral reefs as their primary habitat. The final species list was determined primarily using the habitat descriptions by Compagno et al. (2005), following initial consideration of each species whose habitat description included 'reef' or 'coral', those species with multiple habitat types indicated, and for which tropical coral reefs were not their primary habitat, were removed. As such, those large pelagic sharks that frequent coral reefs but are not reef-restricted and those sharks that inhabit only rocky reefs were excluded. Additionally, the following species were removed because coral reefs are not their primary habitat: bluegrey carpetshark Heteroscyllium colcloughi Ogilby 1908, blind shark Brachaelurus waddi (Bloch & Schneider 1801), brownbanded bambooshark Chiloscyllium punctatum Müller & Henle 1838, nervous shark Carcharhinus cautus (Whitley 1945), spot-tail shark Carcharhinus sorrah (Müller & Henle 1839) (A. Chin, pers. comm.), spotted Orectolobus maculatus (Bonnaterre 1788), ornate Orectolobus ornatus (de Vis 1883) and cobbler Sutorectus tentaculatus (Peters 1864) (C. Huveneers, pers. comm.). For some species, there was insufficient information to confidently assess them as reef sharks, but if the little information available suggested that they live on coral reefs, they were retained.

For each reef-shark species, a Web of Science (WoS) search was conducted on 19 April 2015 using the species' scientific and common names as search terms, including synonyms. Abstracts from conference proceedings and papers that only briefly referenced the species were removed. Reef-shark papers that were not located in the original WoS search but were referenced elsewhere in the literature were also included. Three additional studies were located in September 2015 in a follow-up search.

Each paper was classified based on the subject matter of the study; papers on multiple subjects were classified into multiple categories. 'Physiology' was used for any study on the physiology or biochemistry of reef sharks and their proteins and cells. 'Behaviour' includes studies of the use of senses, mating, aggression, reaction to humans and locomotory behaviour. 'Habitat use' includes use of nursery or mating grounds, habitat preferences and characteristics, aspects of their distribution and studies of movement and spatial use. 'Basic biology' is a broad category that includes general descriptions of the species' biology and natural history; studies of form, function and general external morphology (including teeth and feeding mechanics); reproductive biology studies (such as egg case descriptions) not included in the physiology, behaviour or habitat use categories; interactions with other species that do not include predation or parasitism; growth studies and studies of condition. 'Diet' includes studies of feeding, including stomach content and stable-isotope analysis. 'Genetics' include studies of population genetics and structure as well as multiple paternity, genetic aspects of parthenogenesis, characterization of genomes and genes, microsatellite identification and sequencing and investigations of polyploidy. 'Parasites' include all references pertaining to parasites found in the target species, including bacterial disease. 'Abundance' was used for studies providing estimates or indications of a species' abundance or density in an area or through time, including fishing surveys. The 'socio-economic and conservation' (SEC) category includes studies discussing a human dimension or aspect of conservation, including fisheries and shark eco-tourism. The category 'captive' was used for studies on husbandry and keeping of sharks in captivity. 'Taxonomy' was used for studies discussing reef-shark taxonomic units or redefining reef-shark taxonomy, and for accounts of fossils. 'Other' was used for anything else, including reviews, studies of methodology and records of first occurrence.

REEF-SHARK DIVERSITY AND OVERVIEW OF RECENT ADVANCES

In total, 29 reef-shark species are considered here (Table I). These species are taxonomically and functionally diverse spanning three orders [Heterodontiformes (bullhead sharks), Orectolobiformes (carpet sharks) and Carcharhiniformes (ground sharks)] and seven families (Table I and Fig. 1). From a life-history perspective, reef sharks are also a diverse group of fishes, with estimated maximum total lengths (L_T) ranging from 60 to 370 cm and estimated trophic levels ranging from 3·1 to 4·2 (Table I).

The total number of studies on reef sharks has risen rapidly, particularly over the past 30 years, with a total of 1101 studies identified in the literature review [Fig. 2(a)]. Physiological studies of the nurse shark *Ginglymostoma cirratum* (Bonnaterre 1788) (n = 366), a model organism, are most common in this body of literature [Fig. 3(a)]. Without considering any physiology studies, there are a total of 604 reef-shark studies [Fig. 2(a)]. The taxonomic focus of these reef-shark studies is highly uneven, with over half focused on just four species: *G. cirratum* (n = 167) and the three classic carcharhinid reef sharks [blacktip reef shark *Carcharhinus melanopterus* (Quoy &

				- (- (-	tout it is a familie of a man of an and a man				
Order/Family ^a	Species	Common name	$L_{\rm T}~({ m cm})$	$T_{\rm L}$	$L_{\rm T}~({\rm cm})~T_{\rm L}~{\rm IUCN~Red~List~Status}$ Trend	Trend	Distribution	Targeted By-catch	By-catch
Het/He	Heterodontus mexicanus	Mexican hornshark	70	4.2	DD-2006	i	EP	Z	Y
	Heterodontus quoyi	Galapagos bullhead shark	61	3.5	DD-2004	ć	EP	Z	Υ
Ore/Or	Eucrossorhinus dasypogon	Tasselled wobbegong	>125		NT-2003	\rightarrow	IP/Au	Y	Υ
	Orectolobus japonicus	Japanese wobbegong	>107	3.8	DD-2007	ċ	WP	Υ	Y
	Orectolobus wardi	Northern wobbegong	63	4.0	LC-2003	I	Au	Z	N
	Orectolobus hutchinsi	Western	200	4.0	DD-2008	ċ	Au	Z	Y
	Orectolobus floridus [*]	Floral banded wobbegong	75	3.8	DD-2008	ċ	Au	Z	Y
	Orectolobus reticulatus [*]	Network wobbegong	Unk	3.7	DD-2011	ċ	Au	Z	Z
Ore/Hs	Chiloscyllium arabicum*	Arabian carpetshark	54	4.1	NT-2008	ċ	IM	Z	Y
	Hemiscyllium freycineti	Indonesian speckled carpetshark	72	3.4	NT-2011	ć	IP (New Guinea)	Y	Y

Continue	
I.	
TABLE	

Ŋ

Order/Family ^a	Species	Common name	$L_{\rm T}$ (cm) $T_{\rm L}$	$T_{\rm L}$	IUCN Red List Status	Trend	Distribution	Targeted	By-catch
	Hemiscyllium michaeli	Michael's epaulette shark	69 ^a	3.5	NT-2012	ć	IP (New Guinea)	Z	Z
	Hemiscyllium ocellatum	Epaulette shark	107	3.4	LC-2003 IP: NT-2003	I	IP/Au	Υ	Υ
	Hemiscyllium henryi	Henry's epaulette shark	81.5 ^b	3.5	DD-2012	ć	IP-NG	Z	Z
	Hemiscyllium strahani	Hooded carpetshark	80	3.4	Vu-2003	ċ	IP-NG	Z	Z
	Hemiscyllium trispeculare	Speckled carpetshark	79	3.5	LC-2003	ċ	Au	Z	Z
	Hemiscyllium hallstromi*	Papuan epaulette shark	LL	3.5	Vu-2003	ċ	IP-NG	Z	Z
	Hemiscyllium galei*	Cenderwasih epaulette shark	>57 ^b	3.4	DD-2012	ć	IP-Indonesia	Z	Z
Ore/Gi	Ginglymostoma cirratum Nebrius ferrugineus	Nurse shark Tawny nurse shark	300 320	4.2 4.1	DD-2006 WA: NT-2006 Vu-2003 Au: LC-2003	$ \cdot \cdot \rightarrow$	WA/EA/EP IP/Au	YY	Y
	Pseudoginglymostoma brevicaudatum	Shorttail nurse shark	75	3.8	Vu-2004	ċ	IM	Z	Y
St Car/Sc	Stegostoma fasciatum Atelomycterus marmoratus	Zebra shark Coral catshark	354 70	3·1 4·1	Vu-2003 Au: LC-2003 NT-2003	$\rightarrow \sim \cdot$	IP/Au IP	YY	YY
	Aulohalaelurus labiosus*	Blackspotted catshark	67	4.1	LC-2003	ż	Au	Z	Z

SHARKS ON CORAL REEFS

1493

			TABI	CE I. (TABLE I. Continued				
Order/Family ^a	∕ª Species	Common name	$L_{\rm T}~({ m cm})$	$T_{\rm L}$	Common name $L_{\rm T}$ (cm) $T_{\rm L}$ IUCN Red List Status Trend	Trend	Distribution	Targeted	Targeted By-catch
Car/Ca	Carcharhinus albimareinatus	Silvertip shark	300 4.2	4.2	NT-2007	i	WI/IP/EP	Υ	Υ
	Carcharhinus amblyrhynchos	Grey reef shark	255	4.1	NT-2005	ċ	IP/WI/Au/EP/WP	Υ	Υ
	Carcharhinus melanopterus Blacktip reef shark	 Blacktip reef shark 	<200 3.9	3.9	NT-2005	\rightarrow	WI/IP/Med/EP/WP/Au	Z	Υ
	Carcharhinus perezi	Caribbean reef shark	295	4.5	NT-2006	\rightarrow	WA	Z	Y
	Carcharhinus galapagensis	Galapagos shark	370	4·2]	4.2 NT-2003 Au: DD-2003	ċ	EA/WA/WI/EP/IP/Au	Y	Y
	Triaenodon obesus	Whitetip reef shark	200	4.2	NT-2005	ċ	WI/IP/Au/WP/EP	Υ	Y
Orders: Het, F mostomatidae;	Orders: Het, Heterodontiformes; Ore, Orectolobiformes; Car, Carcharhinif mostomatidae; St, Stegostomatidae; Sc, Scyliorhinidae; Ca, Carcharhinidae.	obiformes; Car, Carc hinidae; Ca, Carcharl	harhinifoi hinidae.	rmes. I	Families: He, Heterodontid	lae; Or,	Orectolobiformes; Car, Carcharhiniformes. Families: He, Heterodontidae; Or, Orectolobidae; Hs, Hemiscylliidae; Gi, Gingly-, Scyliorhinidae; Ca, Carcharhinidae.	cylliidae; (Gi, Gingly-


1494

© 2015 The Fisheries Society of the British Isles, Journal of Fish Biology 2015, 87, 1489-1523

*Indicates a little known species that is most likely a reef shark.

^a Allen & Dudgeon, 2010. ^b Allen & Erdmann, 2008.

SHARKS ON CORAL REEFS



^{© 2015} The Fisheries Society of the British Isles, Journal of Fish Biology 2015, 87, 1489-1523

FIG. 1. Representative sharks from each reef-shark family considered, except for Stegostomatidae, which is similar in form to Orectolobidae. (a) Carcharhinidae: Carcharhinidae: melanopterus, (b) Scyliorhinidae: Atelomycterus marmoratus, (c) Heterodontidae: Heterodontus quoyi, (d) Hemiscylliidae: Hemiscyllium ocellatum, (e) Ginglymostomatidae: Ginglymostoma cirratum and (f) Orectolobidae: Orectolobus wardi. Gaimard 1824) (n = 119), grey reef shark *Carcharhinus amblyrhynchos* (Bleeker 1856) n = 110 and whitetip reef shark *Triaenodon obesus* (Rüppell 1837) (n = 101)] [Figs 2(b) and 3(b)]. Fewer studies have been devoted to the Caribbean reef shark *Carcharhinus perezi* (Poey 1876) (n = 53), the Galapagos shark *Carcharhinus galapagensis* (Snodgrass & Heller 1905) (n = 51), the zebra shark *Stegostoma fasciatum* (Hermann 1783) (n = 47), the epaulette sharks [family Hemiscylliidae, n = 44, although most of these studies (72%) focused on a single species, the epaulette shark *Hemiscyllium ocellatum* (Bonnaterre 1788)] the silvertip shark *Carcharhinus albimarginatus* (Rüppell 1837) (n = 39) and other ginglymostomids besides *G. cirratum* (n = 38) [Figs 2(b) and 3(b)]. The heterodontids, orectolobids and scyliorhinids remain understudied: <10% of reef-shark studies examined any of these groups even though they comprise over one third of the species; most of their studies (56%) were published recently [Fig. 2(b)].

Besides physiology studies, most reef-shark research has focused on habitat use (21%) or basic organismal biology (20%) [Fig. 2(c)], with data typically obtained from fisheries catches or underwater observations. Studies pertaining to reef-shark abundance have risen rapidly in the past decade and now comprise the third highest research focus [15%; Fig. 2(c)]. There has been a steady focus on reef-shark behaviour (12%) over time, with most of these studies describing agonistic displays and behaviour towards humans, foraging behaviour, locomotory performance, the use of the senses or mating behaviour; almost all behaviour studies (93%) were of G. cirratum or the carcharhinid species. In addition, numerous studies have characterized the diversity and biology of reef-shark parasites [11%; Fig. 2(c)], covering all reef-shark groups besides Scyliorhinidae. Characterization of reef-shark parasites could open a new avenue of research in which parasites are used to assess contemporary and historical movement patterns of their hosts (Caira & Euzet, 2001). There has also been a steady rise in the studies dealing with reef-shark taxonomy [8%; Fig. 2(c)], reflective of taxonomic uncertainties and recent discoveries of new species in Orectolobidae and Hemiscylliidae (Last et al., 2006; Allen & Erdmann, 2008; Goto, 2008; Corrigan & Beheregaray, 2009). Fewer studies to date have examined reef-shark genetics (6%) or diets (5%)[Fig. 2(c)].

Here, a review of the reef-shark literature deemed most relevant to conserving these species is undertaken, namely studies focused on reef-shark ecology (habitat and diet), genetics, abundance, socio-economics and conservation. Although there is still much to learn, research in these areas has increased substantially in the past decade [Fig. 2(c)], making a synthesis of this new knowledge now possible.

HABITATS, MOVEMENT AND HOME RANGES

Reef sharks are coastal species with preference for the structurally complex habitats of reefs with high coral cover (Chin *et al.*, 2012; Espinoza *et al.*, 2014; Rizzari *et al.*, 2014*a*; Table SI, Supporting Information). Beyond this general characterization, interspecific habitat preferences vary widely. The tawny nurse shark *Nebrius ferrugineus* (Lesson 1831), *H. ocellatum*, *S. fasciatum* and *C. melanopterus* prefer shallow habitat in lagoons and on sand and reef flats and ledges (Heupel & Bennett, 2007; Papastamatiou *et al.*, 2009*a*, *b*, 2010; Speed *et al.*, 2011, 2015; Chin *et al.*, 2013*b*; Rizzari *et al.*, 2014*a*). In contrast, *C. galapagensis* (Holzwarth *et al.*, 2006; Lowe *et al.*, 2006; Papastamatiou *et al.*, 2015; Table SI, Supporting Information), *C. perezi* (Garla *et al.*, 2015; Chin *et al.*, 2015; Chin *et al.*, 2016; Papastamatiou *et al.*, 2015; Table SI, Supporting Information), *C. perezi* (Garla *et al.*, 2015; Chin *et al.*, 2015; Chin *et al.*, 2016; Papastamatiou *et al.*, 2015; Chin *et al.*, 2015; Chin *et al.*, 2006; Papastamatiou *et al.*, 2015; Table SI, Supporting Information), *C. perezi* (Garla *et al.*, 2015; Chin *et al.*, 2016; Papastamatiou *et al.*, 2015; Table SI, Supporting Information), *C. perezi* (Garla *et al.*, 2015; Chin *et al.*, 2016; Chin *et al.*, 2015; Chin *et al*

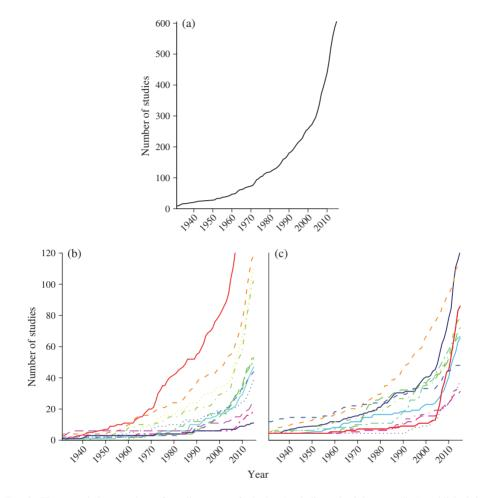


FIG. 2. The cumulative number of studies on reef sharks (excluding physiology studies) published in peer-reviewed journals by year (a) for all species and topics combined, (b) by species (or family) and (c) by topic. Other Ginglymostomatidae includes *Nebrius ferrugineus* and *Pseudoginglymostoma brevicauda-tum*. Each *x*-axis starts at 1931, although nine taxonomic studies occurred earlier, from 1867. The *y*-axis on (b) and (c) only extends to 120, but on (b) *Ginglymostoma cirratum* increases to 167 and on (c) habitat use extends to 126. For (b) and (c), legends are ordered from the category with the greatest to the least number of studies. *Ginglymostoma cirratum* (_____), *Carcharhinus melanopterus* (_ _ _), *Carcharhinus amblyrhynchos* (.....), *Triaenodon obesus* (_ _ _), *Carcharhinus perezi* (_ _ _), *Carcharhinus galapagensis* (_ _ _), *Stegostoma fasciatum* (_____), Hemiscylliidae (_ _ _), *Carcharhinus albimarginatus* (.....), other Ginglymostomatidae (_ _ _), basic biology (_ _ _), abundance (_____), other (_ _ _), behaviour (. _ _), parasites (. _ _), socio-economics conservation (____), taxonomy (_ _ _), genetics (.....), captive (. _ _) and diet (_ _ _).

2006; Chapman *et al.*, 2007) and *C. amblyrhynchos* (McKibben & Nelson, 1986; Dale *et al.*, 2011; Rizzari *et al.*, 2014*a*; Table SI, Supporting Information) prefer deeper sites with strong currents on exposed forereef slopes, crests and channels. Similarly, *C. amblyrhynchos* is fairly restricted to reef habitat (Chin *et al.*, 2012; Espinoza *et al.*, 2014) while *C. albimarginatus* has preferences for deeper sites further offshore (Stevens, 1984; Espinoza *et al.*, 2014). As a benthic species, *T. obesus* can

1498

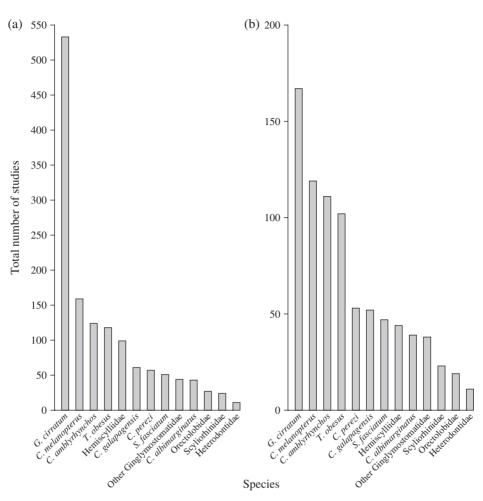


FIG. 3. Frequency distribution of peer-reviewed reef-shark studies (a) including and (b) excluding physiology studies by species (or group). Other Ginglymostomatidae includes *Nebrius ferrugineus* and *Pseudoginglymostoma brevicaudatum*.

be widespread across habitat with high coral cover that provides rock ledges and coral heads for refuges and foraging (Randall, 1977; Whitney *et al.*, 2012*a*; Espinoza *et al.*, 2014). Although reef sharks may select habitat partially based on environmental variables such as coral cover, depth, complexity and temperature (Papastamatiou *et al.*, 2009*a*; Vianna *et al.*, 2013, 2014; Espinoza *et al.*, 2014), recent evidence suggests these effects are relatively weak and that biological factors such as competition may be more important (Heupel & Simpfendorfer, 2014; Espinoza *et al.*, 2015*a*).

Tagging and telemetry methods have been increasingly used over the past decade to track reef-shark movements and to delineate their habitat use, home ranges and long-distance movements. Thus far, these studies have focused on 10 reef-shark species: *C. amblyrhynchos* (n = 14 studies), *C. melanopterus* (n = 13), *C. galapagensis* (n = 8), *C. perezi* (n = 6), *G. cirratum* (n = 6), *T. obesus* (n = 5), *S. fasciatum* (n = 2), *C. albimarginatus* (n = 3), *N. ferrugineus* (n = 1) and *H. ocellatum* (n = 1).

Most of these studies have employed acoustic telemetry (Maljković & Côté, 2011; Espinoza *et al.*, 2015*b*; Heupel & Simpfendorfer, 2015), including the placement of acoustic receivers and transmitters on the sharks themselves (Holland *et al.*, 2009). Other methods include tagging for mark–recapture or resighting (Stevens, 1984; Garla *et al.*, 2006; Chin *et al.*, 2013*b*), pop-off satellite archival transmitting (PSAT) tags for studying depth use (Chapman *et al.*, 2007) and Argos satellite tracking (Meyer *et al.*, 2010; Papastamatiou *et al.*, 2010; Friedlander *et al.*, 2012). Additionally, movement has been studied directly using photo-identification surveys (Dudgeon *et al.*, 2008; Mourier *et al.*, 2012; Whitney *et al.*, 2012*a*).

Recent movement studies are providing compelling evidence of reef sharks' high site fidelity, residency and restricted home ranges over multiple years, even after seasonal and diel migrations (Speed *et al.*, 2010; Field *et al.*, 2011; Bond *et al.*, 2012; Chapman *et al.*, 2015; Espinoza *et al.*, 2015*a, b*; Table SI, Supporting Information). Home ranges vary from <1 to 10 km² in the smaller more sedentary, site-restricted species such as *C. melanopterus, T. obesus* and *G. cirratum* (Papastamatiou *et al.*, 2010; Whitney *et al.*, 2012*a*; Ferreira *et al.*, 2013; Table SI, Supporting Information) up to tens of km² in size in the larger, more mobile species such as *C. amblyrhynchos* and *C. perezi* (McKibben & Nelson, 1986; Garla *et al.*, 2006; Heupel & Simpfendorfer, 2015; Table SI, Supporting Information). Despite high residency, some individuals of *C. amblyrhynchos, C. galapagensis, C. perezi, T. obesus, S. fasciatum* and *G. cirratum* have been shown to make longer movements or migrations over tens of km throughout and between wider reef systems (McKibben & Nelson, 1986; Chapman *et al.*, 2005; Lowe *et al.*, 2006; Heupel *et al.*, 2010; Whitney *et al.*, 2012*a*; Dudgeon *et al.*, 2013; Table SI, Supporting Information).

In addition, movement studies are revealing interspecific and intraspecific variation in reef-shark habitat use, degree of movement and home range size. Carcharhinus amblyrhynchos movement is generally less restricted on continuous to semi-isolated reef habitat (Heupel et al., 2010; Espinoza et al., 2015a) [Speed et al. (2011) and Heupel & Simpfendorfer (2014) provide examples of site restriction in these systems] than it is on isolated oceanic islands and atolls separated by deep water (Field et al., 2011; Barnett et al., 2012; Speed et al., 2012). Carcharhinus perezi does not show the same year-long residency on reefs in the Bahamas, which presumably have less seasonal temperature fluctuations, as it does on reefs further south (Garla et al., 2006; Bond et al., 2012; Brooks et al., 2013). Body size, which can influence energy requirements, also affects interspecific and intraspecific habitat variation. For C. amblyrhynchos, C. melanopterus and C. perezi, activity space appears to increase with size and juveniles typically use shallower habitat closer to shore such as lagoons (Garla et al., 2006; Chin et al., 2013a; Rezzolla et al., 2014; Table SI, Supporting Information). On the Great Barrier Reef, the larger C. albimarginatus displays wider movements, is less site attached and more likely to move between management zones than either C. amblyrhynchos or T. obesus (Barnett et al., 2012; Espinoza et al., 2015b). Similarly, in Fiji, one C. albimarginatus displayed pelagic behaviours in addition to its reef-associated habits (Bond *et al.*, 2015). Finally, there is also variation by sex, with females tending to be more resident and philopatric, and sometimes showing different spatial and temporal habitat use patterns from males (Speed et al., 2011, 2012; Whitney et al., 2012a; Brooks et al., 2013; Table SI, Supporting Information). For example, female C. melanopterus off Moorea, French Polynesia use lagoons while males preferentially use the forereef (Mourier et al., 2012). Males may show greater

movement than females due to dispersal or searching out females during mating season (Field *et al.*, 2011; Whitney *et al.*, 2012*a*; Espinoza *et al.*, 2015*a*, *b*; Table SI, Supporting Information).

The wealth of new information about reef-shark habitat and movement could help to inform effective management strategies for these species. Marine protected area (MPA) design, for example, will benefit from information about home-range size, habitat selection and exposure to anthropogenic stressors in different zoning regions (Chapman et al., 2007; Wiley & Simpfendorfer, 2007; Espinoza et al., 2015b). Movement studies can serve to evaluate MPA placement and design by evaluating the fidelity and residency of reef-shark species to particular protected zones (Heupel et al., 2010; Bond et al., 2012; Speed et al., 2015). Moreover, tagging studies that include vertical movement reveal that certain reef-shark species prefer deeper waters and may exhibit seasonal or diel shifts in depth that could bring them out of MPAs around shallower reef habitat (Chapman et al., 2007; Vianna et al., 2013; Papastamatiou et al., 2015). The occasional long-range movements identified in reef sharks also informs about wider population connectivity, with implications for reducing extinction vulnerability (Heupel et al., 2010; Whitney et al., 2012a; Mourier & Planes, 2013). The variation in habitat use between species, sizes and sexes should be further characterized using a combination of tagging, telemetry and population genetic techniques, and then incorporated into management plans as this variation may determine the effectiveness of MPAs.

DIETS AND TROPHIC ECOLOGY

Diet studies also provide an important window into the ecological role of reef sharks. About 30 studies have examined reef-shark diets and trophic ecology to date, most of which focused on carcharhinid reef sharks and utilized stomach content analysis of specimens captured during fisheries surveys. Carcharhinid reef sharks are generalists consuming a wide variety of reef-associated teleosts, cephalopods, crustaceans as well as the occasional elasmobranch (Stevens, 1984; Stevens & McLoughlin, 1991; Salini *et al.*, 1992; Wetherbee *et al.*, 1997; Papastamatiou *et al.*, 2006; Zhang *et al.*, 2006; Tavares, 2009). Apart from the Carcharhinidae, stomach content analysis of *H. ocellatum* found worms and crabs to be most important, followed by other crustaceans and small fishes (Heupel & Bennett, 1998). Also, one tasselled wobbegong *Eucrossorhinus dasypogon* (Bleeker 1867) was observed consuming another elasmobranch on the Great Barrier Reef (Ceccarelli & Williamson, 2012). Two stomach-content analyses revealed that *N. ferrugineus* consumes cephalopods and sea snakes (Smale, 1996; Masunaga *et al.*, 2008).

To date, only eight studies have employed stable-isotope analyses, but these studies have already shed light on reef-shark trophic ecology. Stable isotopes have, for example, been used to detect ontogenetic diet shifts, along with individual variation in these shifts, both directly by repeated measures of the same individuals through time and indirectly by relating stable isotopes to body size (Papastamatiou *et al.*, 2010; Speed *et al.*, 2012; Matich *et al.*, 2015). This approach also has provided evidence of competition in reef-shark communities: stable-isotope data for *C. perezi* at a provisioning site in the Bahamas showed that a few individuals with enriched δ^{15} N values were monopolizing the feeding (Maljković & Côté, 2011). Stable-isotope data have revealed interspecific differences in niche width between *C. perezi* and *G. cirratum* in Belize, including differences in δ^{13} C values that suggest resource partitioning despite similar trophic levels (Tilley *et al.*, 2013). At Ningaloo Reef, Australia, *C. melanopterus*, *C. amblyrhynchos* and *T. obesus* have largely overlapping trophic levels, but *T. obesus* still feeds at a slightly lower trophic level, and it is believed to rely more on benthic herbivores and invertivores than piscivory (Speed *et al.*, 2012).

In addition, stable-isotope studies can help elucidate reef-shark habitats and prey bases (Borrell et al., 2011; Speed et al., 2012), thus providing complementary information to movement studies and new insights into these species' ecological roles on reef ecosystems. Diet information has already been used to parameterize models that suggest sharks play an important role in coral-reef food webs (Bascompte et al., 2005). Recent studies have revealed that reef sharks can connect distinct reef habitats through their foraging, which, in addition to their omnivory, is hypothesized to help to confer stability to these ecosystems (Bascompte et al., 2005; Rooney et al., 2006). In the north-west Hawai'ian Islands, for example, an analysis of $\delta^{13}C$ coupled with telemetry work revealed that although C. galapagensis primarily inhabits and forages on shallow reefs, about one third of its resources are derived from deeper mesophotic reefs (Papastamatiou et al., 2015). On Palmyra atoll, in the northern Line Islands, C. amblyrhynchos is the dominant shark on the forereef, but derives most of its resources from offshore pelagic sources, whereas adult C. melanopterus, which are smaller and less abundant, do forage mainly on the forereef (McCauley et al., 2012a). A related study, combining telemetry with stable isotopes, revealed both low levels of mixing and distinct trophic ecologies (δ^{15} N and δ^{13} C) and foraging success, as evidenced by body condition, between C. melanopterus living in Palmyra's eastern and western lagoons (Papastamatiou et al., 2010).

GENETICS

Reef-shark genetics represent an emerging research area [Fig. 2(c)], although only nine studies have focused on the most relevant information for assessing reef-shark conservation status, namely reef-shark genetic population structure and gene flow and assessing cryptic biodiversity. With respect to the latter, Karl *et al.*'s (2012) *G. cirratum* study revealed that its Pacific populations may in fact be a different species from its heavily studied Atlantic populations. Other reef-shark studies have examined multiple paternity in *C. galapagensis* (Daly-Engel *et al.*, 2006) and *G. cirratum* (Saville *et al.*, 2002; Heist *et al.*, 2011), or sequenced genes and microsatellite loci for the Japanese wobbegong *Orectolobus japonicus* Regan 1906 (Chen *et al.*, 2013), *G. cirratum* (Heist *et al.*, 2003), *S. fasciatum* (Dudgeon *et al.*, 2006) or *C. amblyrhynchos* (Momigliano *et al.*, 2014), as well as other sharks related to the carcharhinid reef sharks (Keeney & Heist, 2003; Fitzpatrick *et al.*, 2011*a*), which should enable population genetic work in the future.

Population genetic studies thus far have provided evidence of high genetic structure and low genetic diversity for populations of four reef-shark species, *G. cirratum* (Karl *et al.*, 2012), *S. fasciatum* (Dudgeon *et al.*, 2009), *C. melanopterus* (Mourier & Planes, 2013; Vignaud *et al.*, 2013, 2014) and *T. obesus* (Whitney *et al.*, 2012b). One study of *C. amblyrhynchos* on the Great Barrier Reef found, however, very low genetic structure that is indicative of substantial dispersal for these populations (Momigliano *et al.*, 2015). Although these results are expected based on the residency patterns of these species, they should still help in assessments of their conservation status. First, the information could help to justify effort for reef-shark conservation assessments at finer spatial scales (Dudgeon et al., 2009). Second, these studies suggest there is limited potential for depleted populations of these reef sharks to be rescued from other regions with more abundant populations (Dudgeon et al., 2009) while demonstrating a high potential for inbreeding. For instance, genetic diversity of C. melanopterus is greater on the large well-connected reefs of the Red Sea and the Great Barrier Reef, which promote dispersal, than on the fragmented reefs of French Polynesia, where it exhibits high genetic structure and low effective population size, probably due to inbreeding resulting from high natal philopatry of females to nursing grounds (Mourier & Planes, 2013; Vignaud et al., 2013, 2014). These findings underscore the need for interconnected systems of MPAs for conservation of reef-shark genetic diversity (Vignaud et al., 2014; Momigliano et al., 2015). Further genetic work, however, is still required to quantity the benefits of dispersal as well as the severity and consequences of inbreeding depression for reef sharks. Finally, genetic studies can provide information on effective population size to aid in monitoring genetic diversity and abundance for shark populations (Dudgeon & Ovenden, 2015). Genetic studies can also complement the results of tagging and telemetry by demonstrating gene flow, dispersal and philopatry over longer time frames (Whitney et al., 2012b; Mourier & Planes, 2013; Momigliano et al., 2015).

ABUNDANCE

Studies aimed at quantifying reef-shark baselines, abundances and densities, and how these have changed over time, have increased greatly in the past decade [n = 89;Fig. 2(c)], but because of the dearth of available data there are still serious geographic and taxonomic gaps in understanding. Carcharhinid reef sharks were the focus of most (81%) abundance studies, with the three classic Indo-Pacific reef sharks (C. amblyrhynchos, C. melanopterus and T. obesus) accounting for 59% of these studies, and for two-thirds of those that inferred temporal or spatial (space-for-time) trends in abundance. Even for these well-studied species, however, abundance is well characterized only for Australia and some selected islands in the western and central Pacific, including Hawai'i and the Line Islands; little information exists about their Indian and western Pacific Ocean populations [Fig. 4(a)-(c)]. Ginglymostoma cirratum was investigated in 23% of all abundance studies, of which only one third inferred any temporal or spatial trends. Its abundance has only been studied in any detail in the western Atlantic Ocean, particularly in the Caribbean, despite a distribution that spans the eastern Pacific and eastern Atlantic Oceans [Fig. 4(d)]. The remaining reef-shark species were included in only 16% of abundance studies, and although 61% of those inferred trends in abundance, most were based on aggregate counts over multiple species (Heupel et al., 2009; Nadon et al., 2012; Rizzari et al., 2015) or on small sample sizes (Joshi et al., 2008; Chin et al., 2012; Goetze & Fullwood, 2013).

A diversity of survey and analytical methods has been used to study reef sharks. Reef shark abundances have been quantified using fisheries-dependent data (48% of studies), underwater visual censuses (UVC) by divers (40%; of which 22% collected data through tourist operations) and video, including baited remote underwater videos (BRUV; 9%). Five studies (6%) used mark–recapture to estimate population size in their study area (Stevens, 1984; Heupel & Bennett, 2007; Dudgeon *et al.*, 2008; McCauley *et al.*, 2012*a*; Zanella *et al.*, 2012). Despite the variety of survey methods,

1502

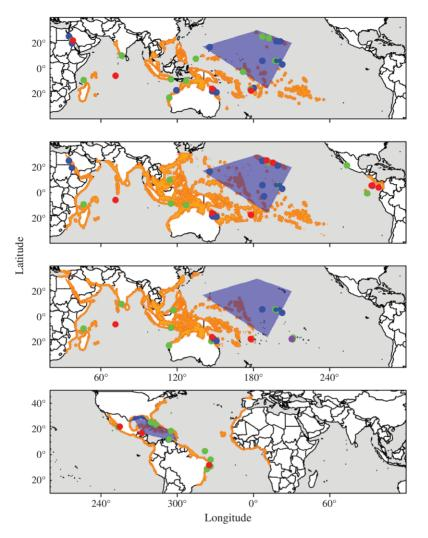


FIG. 4. Geographic location of abundance studies for the four best studied reef-shark species: (a) *Carcharhinus amblyrhynchos*, (b) *Triaenodon obesus*, (c) *Carcharhinus melanopterus* and (d) *Ginglymostoma cirratum* overlaid on maps of their global ranges (represented in orange), based on spatial data from the IUCN Red List (IUCN, 2015). • denotes studies of abundance, • denotes spatial studies, • indicates a demographic analysis from genetic data and • denotes studies including only estimates of density or abundance from a single location and time. vere used for studies that examined a wider region rather than only a single, smaller locality. Maps made with Natural Earth and the R package PBSmapping (www.r-project.org; cran.r-project.org/web/packages/PBSmapping/index.html).

the analysis of abundance data has been largely limited to basic statistical methods, with most studies (n = 51) using linear regression or simpler methods to examine abundance, including 46% of the studies that inferred temporal or space-for-time trends, despite the largely non-normal nature of count data. The recognized importance of environmental covariates in affecting reef-shark abundance will mean that appropriate statistical techniques will be crucial for inferring trends in abundance (Nadon *et al.*,

2012; Richards *et al.*, 2012; Brooks *et al.*, 2013; Afonso *et al.*, 2014; Espinoza *et al.*, 2014; White *et al.*, 2015). The importance for robust modelling approaches driven by data from long-term programmes has already been recognized in temperate contexts (Rutterford *et al.*, 2015). Robust statistical analysis and long-term monitoring programmes should be made common practice for tropical reef systems as well.

Despite a paucity of time-series data to examine reef-shark trends in abundance, 17 such studies have been published, all but one in the past decade. Only seven of these studies, however, used time series longer than 10 years, and three of them analysed aggregate counts of multiple species some of which included just occurrence data (Heupel et al., 2009; Ruppert et al., 2013; Torres-Herrera & Tovar-Avila, 2014), reflecting the difficulty of obtaining good quality long-term data. Temporal studies have found a mixture of trends for all studied reef-shark species, with eight reporting declines, 10 finding evidence for positive population trends and five identifying population stability in at least some of their studied species. Two studies have demonstrated positive trends for the carcharhinid reef sharks (except for C. albimarginatus) and N. ferrugineus in the Great Barrier Reef Marine Reserve (Heupel et al., 2009; Espinoza et al., 2014). In contrast, there have been general declines for these same species (again except for C. albimarginatus which increased) at the Chagos Archipelago, Indian Ocean, over 30 years (Graham et al., 2010). Declines were seen for both T. obesus and C. albimarginatus at Cocos Island in the eastern Pacific Ocean, although C. galapagensis occurrence appears to be increasing; also their populations appear stable at the nearby Malpelo Island (Soler et al., 2013; White et al., 2015). Elsewhere in the Pacific Ocean, temporal studies are known only from provisioned tourism enterprises at Fiji and Hawai'i, which found proportions of some species visiting the sites, such as C. galapagensis, C. melanopterus and T. obesus increasing with time at the expense of other species such as C. albimarginatus (Meyer et al., 2009; Brunnschweiler et al., 2014).

Most studies have either examined abundance across spatial scales spanning multiple islands or reef systems (n = 34) or only indicate abundance for a particular region or reef system (n = 34) without inferring temporal or spatial trends for some of the studied species. About 22 studies have used space-for-time analyses to infer historical population trends in areas lacking temporal data by comparing sites with fewer anthropogenic pressures to more heavily affected ones. Every space-for-time study found lower abundance (or occurrence) in areas with higher anthropogenic effect or fishing pressure. For instance, UVCs provide evidence that populations of C. amblyrhynchos, C. galapagensis, C. melanopterus, T. obesus and N. ferrugineus in the central-western Pacific Ocean (DeMartini et al., 2008; Nadon et al., 2012) and C. perezi and G. cirratum in the Caribbean (Ward-Paige et al., 2010) are depressed on reefs around areas of high human density. Reef-shark populations have potentially declined to <10% of baseline levels on Pacific reefs (Nadon et al., 2012). UVCs suggest that top predators, including sharks, make up a large portion of fish biomass at the reefs of the more remote north-west Hawai'ian Islands and Palmyra Atoll, while at the more populated main Hawai'ian Islands and Fanning Island, reef sharks are rarer and in some instances large species such as C. amblyrhynchos were either observed only rarely or not at all (Wetherbee et al., 1997; Friedlander & DeMartini, 2002; Stevenson et al., 2007). Similarly, these sorts of studies can also reflect the influence of fishing pressure on reef sharks, finding substantially higher abundances of populations inside reserves with stricter fishing regulations, including for those of C. perezi in Belize (Pikitch et al.,

2005) and *C. amblyrhynchos*, *C. melanopterus* and *T. obesus* on the Great Barrier Reef (Robbins *et al.*, 2006; Espinoza *et al.*, 2014; Rizzari *et al.*, 2015).

A global picture of reef-shark abundance remains difficult to formulate both because of the dearth of studies and because caution is needed when comparing conclusions amongst studies and sites. Survey methods can, for example, greatly influence density estimates (McCauley et al., 2012b; Nadon et al., 2012). For instance, UVCs conducted at smaller scales can overestimate true densities, which can lead to potentially erroneous conclusions about the role of sharks on reefs (McCauley et al., 2012b; Trebilco et al., 2013). Towed-diver surveys over a larger scale appear to provide more accurate estimates of reef-shark abundances (Richards et al., 2011; McCauley et al., 2012b): in the Line Islands, these surveys (Nadon et al., 2012) estimated one tenth as many reef sharks as smaller transect surveys conducted in the same locations (Sandin et al., 2008). Methods with higher detection abilities, but lower accuracy, such as baited video surveys, may also be desired when reef sharks are rarer, as found at heavily fished localities or if only presence-absence or relative abundance data are desired for studies of species richness or composition (Dennis et al., 2005; Heagney et al., 2007; Brooks et al., 2011; Bond et al., 2012; McCauley et al., 2012b; Ruppert et al., 2013; Espinoza et al., 2014; Rizzari et al., 2014b). Video surveys can also be used if estimates of total biomass are desired given the ease and accuracy of measuring size on video (Goetze & Fullwood, 2013; Rezzolla et al., 2014). BRUVs are only slightly less accurate and efficient than typical fisheries-dependent methods of estimating abundance and are also non-invasive (Brooks et al., 2011). Mark-recapture may be the best approach for estimating absolute abundances, but is of course a much more effort-intensive approach than BRUVs (McCauley et al., 2012b). Estimating effective population size from a sample of microsatellite loci may provide an effective alternative when estimates of absolute abundance cannot be achieved (Dudgeon & Ovenden, 2015). If the few studies that estimated abundance in relatively isolated areas, such Aldabra Atoll, the north-west Hawai'ian Islands, the Line Islands and areas in the Red Sea (Stevens, 1984; Holzwarth et al., 2006; Papastamatiou et al., 2009a; Dale et al., 2011; Hussey et al., 2011; Obura et al., 2011; McCauley et al., 2012b), are to be useful in temporal or spatial comparisons or for setting baselines, both oceanographic variables and survey methodology will need to be carefully considered.

Habitat selection of the target species can also introduce bias into abundance estimates if not properly considered. For instance, the deepwater preferences of *C. albimarginatus* may require baited underwater remote cameras to overcome the depth limitations of divers in order to get systematic counts (Espinoza *et al.*, 2014). The shallower preferences of *C. melanopterus* (Hobson, 1963; Stevens, 1984; Papastamatiou *et al.*, 2009*a*, *b*; Rizzari *et al.*, 2014*a*) compared with other carcharhinid reef sharks mean that surveys in shallower reefs and lagoons will find them aplenty even when the forereef community is dominated by larger, more deepwater sharks (Papastamatiou *et al.*, 2009*a*; McCauley *et al.*, 2012*a*). Seasonal or diel changes in habitat use can also affect abundance estimates if these factors are not incorporated into survey design (Brooks *et al.*, 2013; Vanderklift *et al.*, 2014).

In lieu of time series or spatial data, other studies have used demographic models parameterized by estimates of mortality (Dudgeon *et al.*, 2008; Hisano *et al.*, 2011) and genetic models of effective population size based on microsatellite DNA diversity and mutation rates (Vignaud *et al.*, 2014) to infer population trends and the negative influences that fishing and human presence may have on reef sharks. Analysis

of historical records has also proved useful in demonstrating the potential extinction of *C. galapagensis* at Saint Paul's Rocks, an archipelago in the central Atlantic Ocean, where it was once quite abundant (Luiz & Edwards, 2011). Interviews with fishermen could also prove to be another useful tool for estimating historical abundance when no other options exist (Teh *et al.*, 2007).

Even with the rapid rise in reef-shark abundance knowledge, there is still a need for quality geographically and taxonomically diverse abundance data, particularly over long temporal scales, if the conservation status of reef sharks is to be reliably assessed. These monitoring programmes ideally should have standardized designs based upon the study species that account for the biases of the chosen survey methods. Lack of species specificity is also a widespread problem not only for fisheries-dependent data (Heupel *et al.*, 2009; Torres-Herrera & Tovar-Avila, 2014), but also has happened in UVC studies (Sandin *et al.*, 2008; Williams *et al.*, 2011; Ruppert *et al.*, 2013), particularly when a species is counted too rarely to support independent analysis (Ward-Paige *et al.*, 2010; Nadon *et al.*, 2012). Citizen science is a logistically feasible, effective and relatively inexpensive alternative to standardized surveys that can collect abundance data over large spatial and temporal scales as long as tourism operators have training and links to researchers with statistical expertise (Huveneers *et al.*, 2009; Ward-Paige *et al.*, 2010; Vianna *et al.*, 2014).

THREATS

Fishing currently poses the greatest threat to reef-shark species globally (Dulvy et al., 2014), but most exploitation has occurred in the absence of fisheries data, and as such the effects of fishing on reef-shark populations remain poorly understood. Overall, there have been reports of fishing pressure, both targeted and as by-catch, for reef sharks in each family except Scyliorhinidae and Hemiscyllidae (Heupel et al., 2009; Tavares, 2009; Meneses et al., 2011; Aguilar et al., 2014; Table SI, Supporting Information). Amongst species, the threat posed by fishing differs depending on life-history characteristics (Hutchings et al., 2012) as well as by habitat preferences and associated exposure to fishing pressure. For instance, T. obesus is not as susceptible to fishing pressure as other reef sharks such as C. amblyrhynchos, partially because of its preference for shallow reef habitat which limits its capture in longline fisheries (Dennis et al., 2005; Dale et al., 2011; Chin et al., 2012). Reef-shark fisheries records are sporadic: high catches of C. amblyrhynchos and N. ferrugineus have been reported from India (Joshi et al., 2008; Kumar et al., 2015), and for these species and T. obesus in Indonesia (White, 2007). Studies have also documented high landings in largely unreported artisanal fisheries, including in Madagascar, the Seychelles, Brazil and Mexico (Nageon de Lestang, 1999; Smith et al, 2009; Meneses et al., 2011; Robinson & Sauer, 2013; Furlong-Estrada et al., 2014). For instance, G. cirratum and T. obesus experience an intermediate ecological risk from artisanal gillnets and longlines in the Gulf of California (Furlong-Estrada et al., 2014). Additionally, several recent studies have uncovered and assessed quantitative time series or spatial data on reef-shark populations, from which inferences about fisheries effects on reef-shark populations have been made. Other perceived threats to reef-shark species include pollution, biomagnification (the concentration of pollutants up the food chain) (Lyle, 1986; Al-Hassan et al., 2000; Dulvy et al., 2014) and disturbances to nursery grounds (Carrier & Pratt, 1998). These, in addition to habitat destruction, have been identified as important in the IUCN Red

1506

List assessments, but remain unstudied and under discussed in the current literature (Dulvy *et al.*, 2014; IUCN 2015).

CONSERVATION STATUS

The IUCN Shark Specialist Group (SSG) has assessed all reef-shark species, and although the conservation status of most species was uncertain at the time of their assessment and many assessments are now a decade old, little new information is available to alleviate these uncertainties. Overall, five reef-shark species are assessed as vulnerable, 11 as near threatened, four as least concern and nine as data deficient (Table I). Given the difficulty of assessments, it is not surprising that the majority of reef-shark species (59%) were last assessed in or before 2005 (Table I); but this was also the year when studies of abundance began to rise rapidly [Fig. 2(b)]. As such, most abundance studies (e.g. C. amblyrhynchos: 89%, C. melanopterus: 92%, T. obesus: 88%, C. galapagensis: 80%, C. albimarginatus: 79%, C. perezi: 75% and G. cirratum: 72%) have been published since a species' last red list assessment. Yet despite the rise of abundance studies there remains little information on long-term reef-shark population trends, often because studies were based upon short time series or low sample sizes with insufficient power to detect trends in abundance; the only species assessed in the last 5 years were newly described wobbegong and epaulette shark species. Uncertainty in reef-shark conservation status is reflected in the fact that at the time of assessment, 22 of the 29 species had uncertain population trends; five species (two vulnerable and three near threatened) had declining population trends while only two (listed as least concern) had stable populations (Table I). It is also suspected that as a group reef sharks may be more threatened and require more conservation attention than the current red listings suggest. As examples, global conservation assessments may mask conservation concerns at the regional or sub-regional level, reef-shark data collected at coarse taxonomic scales could mask declines in individual species, and many reef-shark population declines probably occurred prior to modern data collection (Jackson et al., 2001).

The five reef shark species (two ginglymostomatids [N. ferrugineus and the short-tail nurse shark *Pseudoginglymostoma brevicaudatum* (Günther 1867)], two hemiscylliids (hooded carpet shark Hemiscyllium strahani Whitley 1967 and Papuan epaulette shark Hemiscyllium hallstromi Whitley 1967 and S. fasciatum), red listed as vulnerable in 2003 and 2004 (Table I), were assessed as such on the basis of limited ranges, habitat destruction and exploitation (Heupel & Kyne, 2003a, b; Pillans, 2003a; Pillans & Simpfendorfer, 2003; Nel et al., 2004). Of these, only N. ferrugineus and S. fasciatum's population trends were known. Along with reports of local N. ferrugineus extinctions in Thailand and India (Pillans, 2003a), there is now also evidence of its populations declining at Chagos Archipelago (Graham et al., 2010), Fiji (Brunnschweiler et al., 2014) and outside of the Great Barrier Marine Reserve (Espinoza et al., 2014). Six studies have quantified S. fasciatum abundance, but only one, which used demographic models parameterized by mark-recapture data (Dudgeon et al., 2008), documented temporal trends. There are no abundance studies of P. brevicaudatum, and no research effort has been devoted to the two hemiscylliid species possibly due to their small size and cryptic nature.

Since 2005, when *C. amblyrhynchos*, *C. melanopterus* and *T. obesus* were assessed as near threatened (Table I) based primarily on their restricted habitat, life-history

characteristics and exploitation history (Smale, 2005, 2009; Heupel, 2009), evidence has accumulated suggesting that each of these species faces a heightened risk of extinction and might be found to be more vulnerable when a new assessment is completed. Although population trends were unknown at the time of their assessments, numerous studies have since quantified C. ambly rhynchos (n=38) and T. obesus (n=35) abundance, providing evidence of populations declines in both (Robbins et al., 2006; Heupel et al., 2009; Graham et al., 2010; Nadon et al., 2012; Clarke et al., 2013; Espinoza et al., 2014; Rizzari et al., 2015; White et al., 2015), except for a few protected populations in Australia (Heupel et al., 2009; Espinoza et al., 2014). For C. amblyrhynchos, in addition to two temporal studies suggesting declines exceeding 90% (Graham et al., 2010; Clarke et al., 2013), 16 studies have shown high abundance at remote reefs and low abundance in affected areas and are evidence of historical declines (Table SI, Supporting Information). Moreover, C. amblyrhynchos population simulations show declines even under scenarios of moderate fishing pressure (Hisano et al., 2011). Nine studies examining T. obesus population trends show a mix of positive and negative trends, whereas the 12 space-for-time studies consistently indicate declines. Triaenodon obesus is estimated to have declined by over 90% in the past 30 years at Chagos (Graham et al., 2010) and by 77% over 20 years at Cocos in the eastern Pacific Ocean (White et al., 2015). In contrast, populations appear to be stable at Malpelo Island in the eastern Pacific Ocean (Soler et al., 2013) and increasing on the Great Barrier Reef (Espinoza et al., 2014). Of the five studies that have examined C. melanopterus population trends, declines were found only at Chagos (Graham et al., 2010). A recent population bottleneck was inferred in Moorea, French Polynesia, based on genetic evidence (Vignaud et al., 2014). Such genetic studies also provide information on the low gene flow, inbreeding and susceptibility to habitat fragmentation in C. melanopterus populations in the Indo-Pacific, which is useful for conservation planning (Mourier & Planes, 2013; Vignaud et al., 2013, 2014). Moreover, five studies show that C. melanopterus remains abundant at some remote and protected areas (Stevenson et al., 2007; Papastamatiou et al., 2009a; Obura et al., 2011; McCauley et al., 2012a, b; Vanderklift et al., 2014). Overall, given that large populations of these three species have been observed recently only within MPAs or on uninhabited or remote reefs, reassessments of these three species in particular would be useful.

Although many of the remaining eight near threatened species were assessed about a decade ago (Table I), there is little new information about them in the scientific literature that could inform new red-list assessments. In general, the near threatened designation emphasizes research need since it often has arisen either from a paucity of information rather than a lack of threat or from balancing suspected threats in data-poor areas with lower extinction risk in protected parts of a species' range. For example, *E. dasypogon*, the Arabian carpetshark *Chiloscyllium arabicum* Gubanov 1980 and *C. albimarginatus* were each assessed as near threatened due to suspected population declines or suggested threats (Pillans, 2003b; Moore, 2009; Pillans *et al.*, 2009). The other five species, the coral catshark *Atelomycterus marmoratus* [Anonymous (Bennett) 1830], the Indonesian speckled carpetshark *Hemiscyllium freycineti* (Quoy & Gaimard 1824), Michael's epaulette shark *Hemiscyllium michaeli* Allen & Dudgeon 2010, *C. perezi* and *C. galapagensis*, might have also been classified in a threatened category had more information been available (Bennett *et al.*, 2003; White, 2003; Rosa *et al.*, 2006*a*; Kyne & Heupel, 2011; Dudgeon *et al.*, 2012). Uncertainty surrounding the conservation status of *C. albimarginatus*, *C. perezi* and *C. galapagensis*, in particular, contrasts with the three carcharhinid reef-shark species previously discussed. The few studies that have been carried out provide evidence of extirpation, or nearly so, over parts of these species' ranges (Dennis *et al.*, 2005; Stallings, 2009; Ward-Paige *et al.*, 2010; Luiz & Edwards, 2011; Ruppert *et al.*, 2013). *Carcharhinus albimarginatus* is especially understudied, probably because its preference for deeper waters on outer forereefs prevents easy monitoring (Stevens, 1984; Friedlander *et al.*, 2012; Espinoza *et al.*, 2014) and so far it has typically only been analysed in taxonomically aggregated shark counts (Heupel *et al.*, 2009; Goetze & Fullwood, 2013; Shawky & De Maddalena, 2013; Table SI, Supporting Information).

The conservation status of the 13 reef-shark species currently designated as least concern or data deficient remains uncertain despite goals for research on their population statuses identified in their red-list assessments. Notably, G. cirratum, the most studied reef shark, is still designated as data deficient because its population dynamics are seldom studied: only four of the 18 abundance studies provide information useful for assessment. The abundance of any species within Heterodontidae has been studied only twice (Galván-Magaña et al., 1989; Smith et al., 2009) and within Hemiscyliidae only once (Heupel & Bennett, 2007), but none allowed for inference about population trends. No abundance, movement or population genetic studies have been conducted for reef sharks of the families Scyliorhinidae and Orectolobidae. Some of this trouble is due to the fact that species such as the floral banded wobbegong Orectolobus floridus Last & Chidlow 2008 and the network wobbegong Orectolobus reticulatus Last, Pogonoski & White 2008 are known from only a few specimens (Last & Chidlow, 2008; Last et al., 2008; Huveneers & McAuley, 2009a; Corrigan & Huveneers, 2011). Orectolobus reticulatus may have satisfied criterion B for a threatened category due to its limited distribution (Corrigan & Huveneers, 2011), but having been only recently described (Last et al., 2008) data were still limited at the time of its assessment. Based on their life-history characteristics and geographic extent, G. cirratum, the western wobbegong Orectolobus hutchinsi Last, Chidlow & Compagno 2006, the Mexican hornshark Heterodontus mexicanus Taylor & Castro-Aguirre 1972 and the Galapagos bullhead shark Heterodontus quoyi (Fréminville 1840), all of which are currently Data Deficient (Kyne et al., 2004; Garayzar, 2006; Rosa et al., 2006b; Huveneers & McAuley, 2009b), are also predicted to be threatened (Dulvy et al., 2014).

Conservation-relevant reef-shark research remains focused on a few species and regions (Table I), even though most related red-list assessments identified uncertainties years ago that could have helped guide research focus. Even for well-studied species, geographic gaps still exist, particularly for populations outside Australia, the central Pacific Ocean or Caribbean. For instance, *C. galapagensis* has been mainly studied in Hawai'i despite populations across the Pacific Ocean, including Australia, and possible extirpation at St Paul's Rocks in the Atlantic Ocean (Luiz & Edwards, 2011) and *C. perezi* has been mainly studied at Glover's Reef in Belize. The IUCN Red List uses broad regional categories and only five reef-shark species received additional designations beyond their global assessment. For example, *G. cirratum* was designated as near threatened in the western Atlantic Ocean (a combination of its vulnerable status off South America and its least concern status in the Caribbean) (Rosa *et al.*, 2006*b*), but most of the work on it has been in the Caribbean, leaving a relatively poor understanding of the eastern Atlantic, Pacific and South American populations that may be more under threat (Castro & Rosa, 2005; Afonso *et al.*, 2014). Similarly, the

near threatened populations of *H. ocellatum* in New Guinea have been left unstudied despite almost meeting IUCN Red List criterion A3cde for vulnerable in 2003 (Bennett & Kyne, 2003). The overall lack of understanding of fine-scale reef-shark conservation statuses is problematic because of the high site fidelity and residency of reef-shark populations, which can lead to high degrees of population segregation and structure (Dudgeon *et al.*, 2009; Karl *et al.*, 2012; Vignaud *et al.*, 2014), but research still needs to expand geographically before the IUCN SSG will be able to undertake more regional assessments.

PROTECTING REEF SHARKS

Give the high site fidelity and residency typical of reef sharks, MPAs and shark sanctuaries could be effective conservation measures for these species provided their capacity for movement outside of reserves during dispersal, and seasonal and diel migrations, is understood and accounted for (Chapman et al., 2005, 2007; Wiley & Simpfendorfer, 2007; Heupel et al., 2010; Espinoza et al., 2015b; Speed et al., 2015). Starting in 2009 with Palau's Shark Haven Act, which prohibited all fishing of sharks in this country's exclusive economic zone, there has been a recent surge in the establishment of shark sanctuaries (Hoyt, 2014). There has also been a recent trend to explicitly include provisions for shark conservation in the management and design of sanctuaries and MPAs, including the Great Barrier Reef Marine Park in Australia, Papahānaumokuākea Marine National Monument in the Pacific and the Galapagos Marine Reserve in Ecuador (Hoyt, 2014). Already, there is evidence from eastern Australia that MPAs can promote recovery of fished reef-shark populations (Heupel et al., 2009; Espinoza et al., 2014). In general, MPAs covering a single reef could suffice for the conservation of juveniles or populations of small site-restricted species such as H. ocellatum, T. obesus or C. melanopterus, particularly on isolated reef systems, whereas protection of larger, wider roaming species such as C. albimarginatus and C. amblyrhynchos, will probably require an interconnected system of protected reefs (Chapman et al., 2005; Heupel & Bennett, 2007; Heupel et al., 2010; Espinoza et al., 2015b; Speed et al., 2015). The latter also will be required where promoting gene flow and reducing inbreeding is of concern (Mourier et al., 2013; Vignaud et al., 2013).

In addition to biological considerations, the conservation success of MPAs will depend on their quality, as measured by degree of community and fisher support, enforcement, monitoring, research and fragmentation, rather than their quantity (Hoyt, 2014). Reef-shark declines have been observed at ill-enforced protected areas (White *et al.*, 2015), and carcharhinid reef sharks have significantly lower abundance at no-take compared with no-entry sites on the Great Barrier Reef, which indicates that even limited human activities can contribute to population depletion (Robbins *et al.*, 2006; Rizzari *et al.*, 2015). In addition to effective enforcement, consistent monitoring would not only provide long-term information on the trends of populations in reserves, but could also provide extra surveillance for illegal fishing. Variable MPA benefits amongst species also compel an expansion of the taxonomic breadth of research effort so that knowledge exists to craft MPAs that are effective for more than just the few well-known charismatic species. Integration of multi-species and ecosystem-based management approaches should be the primary approach to MPA design in the future (Hoyt, 2014). Finally, evidence to date suggests that MPAs have limited spillover

effects, indicating that other regulations will be necessary to effectively conserve reef sharks (Ward-Paige *et al.*, 2010; Espinoza *et al.*, 2014), although few details of fisheries regulations were found in the literature review [Nageon de Lestang (1999) provide an example]. As such, there is a need to expand research of other management options beyond MPAs as MPAs alone cannot effectively conserve shark species on a global scale without the regulation and reduction of fishing effort (Baum *et al.*, 2003; Kinney & Simpfendorfer, 2009; Vignaud *et al.*, 2013).

Shark diving tourism is lucrative and serves as one additional tool that could motivate reef-shark conservation (Vianna *et al.*, 2012; Dicken, 2014). Although some changes in behaviour can occur as sharks interact with diving operations (González-Pérez & Cubero-Pardo, 2010; Cubero-Pardo *et al.*, 2011; Fitzpatrick *et al.*, 2011*b*), this eco-tourism should have minimal effect on their populations (Maljković & Côté, 2011; Vianna *et al.*, 2014). Sharks have been found to avoid areas of high human use, but this pattern is probably more reflective of fishing pressure and may be abated by the establishment of shark sanctuaries that incorporate conservation-minded diving practices (Garla *et al.*, 2006; Stallings, 2009; Ward-Paige *et al.*, 2010; Shawky & De Maddalena, 2013).

FUTURE RESEARCH NEEDS

Understanding both the population status and ecological role of reef sharks are proposed as priority research foci given the potential for such research to inform conservation and to motivate management measures of reef-shark populations potentially suffering declines. Overall, the current conservation statuses of reef sharks worldwide are only poorly understood from both geographic and taxonomic standpoints. A comprehensive global assessment of reef-shark conservation statuses would be built most effectively through a combination of integrated new research targeted on populations' abundance, movement patterns, trophic ecology and genetics. Most importantly, high quality long-term species-specific monitoring data are urgently required for reef-shark populations around the world: the continuation of existing monitoring programmes is strongly encouraged, as is the development of new programmes for data-poor areas and species. Additionally, tagging and telemetry studies could help inform population abundance assessments by revealing mechanisms behind spatial abundance gradients (Garla et al., 2006; Heupel et al., 2010), validating the methods and findings of abundance studies and evaluating if higher abundances within reserves are transient in nature or related to biases in sampling (Wiley & Simpfendorfer, 2007; Bond et al., 2012; Vianna et al., 2014; Espinoza et al., 2015b). Knowledge of reef-shark population segregation by size and sex from movement and abundance studies could also aid in the design of MPAs that have specific goals to protect particular shark life-history stages from fisheries exploitation. Reef-shark conservation would also benefit from new genetic research to elucidate cryptic reef-shark diversity, as well as genetic structure and gene flow between populations (Dudgeon et al., 2012; Chapman et al., 2015). Genetic studies could also help to demonstrate whether high residency on single reefs leads to inbreeding (Mourier & Planes, 2013) and could give indications of longer-term dispersal in reef sharks, information that is inaccessible from telemetry data alone (Whitney et al., 2012b; Vignaud et al., 2014). Conservation prioritization could also benefit from knowledge of effective population sizes and the likelihood of reef shark population rescue from localized depletion even when trends in abundance are available.

Over the past decade, conservation groups have promoted the importance of sharks to healthy ecosystems as a motivator for shark conservation, but such claims are premature given the current lack of knowledge about the role sharks play on coral reefs. If conservation is to be motivated in this way, convincing demonstrations of the ecological role of reef sharks are needed. To date, the few studies examining community consequences of shark losses have found little evidence of top–down control of reef fish communities by reef sharks (Ruppert *et al.*, 2013; Rizzari *et al.*, 2015). More studies examining reef-shark trophic interactions are needed, as are new stable-isotope analyses as these could elucidate both the how and why of reef-shark movement and demonstrate the extent to which mobile reef-shark species connect different reef habitats (Papastamatiou *et al.*, 2015).

Within the framework of the priority research foci proposed here, reef-shark research needs to expand both in taxonomic and geographic scope. Studies of the lesser known reef-shark species on diverse Indo-Pacific coral reefs, as well as in the less diverse eastern Pacific and western Atlantic Oceans, are required as are genetic studies to help illuminate cryptic reef biodiversity. The restricted spatial nature and high genetic structure of reef-shark populations underscores the fact that regional assessments on the scale of ocean basins will probably not suffice to summarize the local conservation status for most reef-shark species, specifically those having large geographic distributions. Although recognizably difficult given geographic gaps in knowledge, a more nuanced approach where possible would make clearer geographic variation in reef-shark conservation statuses. Ultimately, there needs to be tighter feedback between the conservation needs of reef-shark populations and the research devoted to them. Research has responded rapidly in the last few years to deficiencies in reef-shark knowledge, but researchers are encouraged to pay greater attention to IUCN Red List assessments, particularly data deficiencies. Conversely, conservation assessors should be helped to update reef-shark assessments as soon as possible so that conservation efforts are based upon the best and most recent available scientific evidence.

CONCLUSIONS

Research effort relevant to reef-shark conservation is relatively recent but is increasing rapidly in concert with the growing recognition of the importance of sharks on coral reefs. Most research has focused on *G. cirratum* and the three classic carcharhinid species, and studies of these are still geographically restricted, with most in Australia, the Line Islands, Hawai'i and the Caribbean. Consequently, there remain significant taxonomic and geographic research gaps, which need to be filled if global reef-shark conservation goals are to be set and achieved, and only a few species can currently be considered for reassessment by the IUCN Red List. Although available evidence suggests that reef-shark abundances are now substantially lower than historical baselines and that declines are ongoing, much uncertainty remains about current population trends because of the paucity of abundance data and focused research effort in this area. Existing reef-shark monitoring programmes need to be supported and continued, and new programmes focusing on data-poor species and areas should be developed. The latter could be integrated with dive tourism and citizen science. MPAs should remain an important tool for reef-shark conservation, although research should be expanded into other management options. Research programmes that achieve a critical synthesis of biodiversity, genetic, abundance, trophic ecology and movement knowledge will be best prepared to assess reef-shark susceptibility to extinction, the effectiveness of protected areas for these species and the consequences that depletions in reef-shark populations will have for their ecosystems.

This work was funded by an NSERC Discovery Grant to J.K.B. and an Alexander Graham Bell Canada Graduate Scholarship to G.J.O. J.K.B. would like to thank D. Sims for the kind invitation to present at the 2015 Fisheries Society of the British Isles Symposium on sharks, as well as J. B. C. Jackson for early conversations about, and inspiration to begin working on, reef sharks in the remote Pacific Ocean. The authors would also like to acknowledge N. Smith for her assistance with the literature review and M. Nikoo for her drawings used to compose Fig. 1. A. Chin, C. Huveneers and E. White also provided valuable advice on the delineation of our list of reef sharks. We would also like to thank the constructive comments from three anonymous reviewers.

Supporting Information

Supporting Information may be found in the online version of this paper: **Table S1.** List of the literature returned by the Web of Science search for each reef shark species and used in the review. The species and topic of each piece of literature are given.

References

- Afonso, A. S., Andrade, H. A. & Hazin, F. H. V. (2014). Structure and dynamics of the shark assemblage off Recife, Northeastern Brazil. *PLoS One* 9, e102369. doi: 10.1371/journal.pone.0102369
- Aguilar, C., González-Sansón, G., Hueter, R., Rojas, E., Cabrera, Y., Briones, A., Borroto, R., Hernández, A. & Baker, P. (2014). Captura de tiburones en la región noroccidental de Cuba. *Latin American Journal of Aquatic Research* 42, 477–487. doi: 103856/vol42-issue3-fulltext-8
- Al-Hassan, J. M., Afzal, M., Rao, C. V. N. & Fayad, S. (2000). Petroleum hydrocarbon pollution in sharks in the Arabian Gulf. *Bulletin of Environmental Contamination and Toxicology* 65, 391–398. doi: 10.1007/s001280000140
- Allen, G. R. & Dudgeon, C. L. (2010). *Hemiscyllium michaeli*, a new species of bamboo shark (Hemiscylliidae) from Papua New Guinea. *Aqua, International Journal of Ichthyology* 16, 19–30.
- Allen, G. R. & Erdmann, M. V. (2008). Two new species of bamboo sharks (Orectolobiformes: Hemiscylliidae) from Western New Guinea. Aqua, International Journal of Ichthyology 13, 93–108.
- Barnett, A., Abrantes, K. G., Seymour, J. & Fitzpatrick, R. (2012). Residency and spatial use by reef sharks of an isolated seamount and its implications for conservation. *PLoS One* 7, e36574. doi: 10.1371/journal.pone.0036574
- Bascompte, J., Melián, C. J. & Sala, E. (2005). Interaction strength combinations and the overfishing of a marine food web. *Proceedings of the National Academy of Sciences of the United States of America* **102**, 5443–5447. doi: 10.1073/pnas.0501562102
- Baum, J. K., Myers, R. A., Kehler, D. G., Worm, B., Harley, S. J. & Doherty, P. A. (2003). Collapse and conservation of shark populations in the Northwest Atlantic. *Science* 299, 389–392.
- Bellwood, D. R., Hughes, T. P., Folke, C. & Nyström, M. (2004). Confronting the coral reef crisis. *Nature* 429, 827–833. doi: 10.1038/nature02691

- Bond, M. E., Babcock, E. A., Pikitch, E. K., Abercrombie, D. L., Lamb, N. F. & Chapman, D. D. (2012). Reef sharks exhibit site-fidelity and higher relative abundance in marine reserves on the Mesoamerican Barrier Reef. *PLoS One* 7, e32983. doi: 10.1371/journal.pone.0032983
- Bond, M. E., Tolentino, E., Mangubhai, S. & Howey, L. A. (2015). Vertical and horizontal movements of a silvertip shark (*Carcharhinus albimarginatus*) in the Fijian archipelago. *Animal Biotelemetry* 3, 1–7. doi: 10.1186/s40317-015-0055-6
- Borrell, A., Cardona, L., Kumarran, R. P. & Aguilar, A. (2011). Trophic ecology of elasmobranchs caught off Gujarat, India, as inferred from stable isotopes. *ICES Journal of Marine Science* 68, 547–554. doi: 10.1093/icesjms/fsq170
- Brooks, E. J., Sloman, K. A., Sims, D. W. & Danylchuk, A. J. (2011). Validating the use of baited remote underwater video surveys for assessing the diversity, distribution and abundance of sharks in the Bahamas. *Endangered Species Research* 13, 231–243. doi: 10.3354/esr00331
- Brooks, E. J., Sims, D. W., Danylchuk, A. J. & Sloman, K. A. (2013). Seasonal abundance, philopatry and demographic structure of Caribbean reef shark (*Carcharhinus perezi*) assemblages in the north-east Exuma Sound, The Bahamas. *Marine Biology* 160, 2535–2546. doi: 10.1007/s00227-013-2246-0
- Brunnschweiler, J. M., Abrantes, K. G. & Barnett, A. (2014). Long-term changes in species composition and relative abundances of sharks at a provisioning site. *PLoS One* 9, e86682. doi: 10.1371/journal.pone.0086682
- Caira, J. N. & Euzer, L. (2001). Age of association between the nurse shark, *Ginglymostoma cirratum*, and tapeworms of the genus *Pedibothrium* (Tetraphyllidea: Onchobothriidae): implications from geography. *Biological Journal of the Linnean Society* 72, 609–614. doi: 10.1111/j.1095-8312.2001.tb01341.x
- Carrier, J. C. & Pratt, H. L. (1998). Habitat management and closure of a nurse shark breeding and nursery ground. *Fisheries Research* **39**, 209–213. doi: 10.1016/S0165-7836(98) 00184-2
- Castro, A. L. & Rosa, R. S. (2005). Use of natural marks on population estimates of the nurse shark, *Ginglymostoma cirratum*, at Atol das Rocas Biological Reserve, Brazil. *Environmental Biology of Fishes* 72, 213–221. doi: 10.1007/s10641-004-1479-7
- Ceccarelli, D. M. & Williamson, D. H. (2012). Sharks that eat sharks: opportunistic predation by wobbegongs. *Coral Reefs* **31**, 471. doi: 10.1007/s00338-012-0878-z
- Chapman, D. D., Pikitch, E. K., Babcock, E. & Shivji, M. S. (2005). Marine reserve design and evaluation using automated acoustic telemetry: a case-study involving coral reef-associated sharks in the Mesoamerican Caribbean. *Marine Technology Society Journal* 39, 42–55. doi: 10.4031/002533205787521640
- Chapman, D. D., Pikitch, E. K., Babcock, E. a. & Shivji, M. S. (2007). Deep-diving and diel changes in vertical habitat use by Caribbean reef sharks *Carcharhinus perezi*. *Marine Ecology Progress Series* **344**, 271–275. doi: 10.3354/meps06941
- Chapman, D. D., Feldheim, K. A., Papastamatiou, Y. P. & Hueter, R. E. (2015). There and back again: a review of residency and return migrations in sharks, with implications for population structure and management. *Annual Review of Marine Science* 7, 547–570. doi: 10.1146/annurev-marine-010814-015730
- Chen, X., Liu, M., Xiang, D. & Ai, W. (2013). Complete mitochondrial genome of the Japanese wobbegong *Orectolobus japonicus* (Orectolobiformes: Orectolobidae). *Mitochondrial DNA* 1736, 1–2. doi: 10.3109/19401736.2013.819499
- Chin, A., Kyne, P. M., Walker, T. I. & McAuley, R. B. (2010). An integrated risk assessment for climate change: analysing the vulnerability of sharks and rays on Australia's Great Barrier Reef. *Global Change Biology* 16, 1936–1953. doi: 10.1111/j.1365-2486.2009.02128.x
- Chin, A., Tobin, A., Simpfendorfer, C. & Heupel, M. (2012). Reef sharks and inshore habitats: patterns of occurrence and implications for vulnerability. *Marine Ecology Progress Series* 460, 115–125. doi: 10.3354/meps09722
- Chin, A., Heupel, M., Simpfendorfer, C. & Tobin, A. (2013a). Ontogenetic movements of juvenile blacktip reef sharks: evidence of dispersal and connectivity between coastal habitats and coral reefs. *Aquatic Conservation: Marine and Freshwater Ecosystems* 23, 468–474. doi: 10.1002/aqc.2349

- Chin, A., Tobin, A. J., Heupel, M. R. & Simpfendorfer, C. A. (2013b). Population structure and residency patterns of the blacktip reef shark *Carcharhinus melanopterus* in turbid coastal environments. *Journal of Fish Biology* 82, 1192–1210. doi: 10.1111/jfb.12057
- Clarke, C. R., Lea, J. S. E. & Ormond, R. F. G. (2013). Changing relative abundance and behaviour of silky and grey reef sharks baited over 12 years on a Red Sea reef. *Marine and Freshwater Research* 64, 909–919. doi: 10.1071/MF12144
- Compagno, L. J. V., Dando, M. & Fowler, S. (2005). Sharks of the World. Princeton, NJ: Princeton University Press.
- Corrigan, S. & Beheregaray, L. B. (2009). A recent shark radiation: molecular phylogeny, biogeography and speciation of wobbegong sharks (family: Orectolobidae). *Molecular Phylogenetics and Evolution* 52, 205–216. doi: 10.1016/j.ympev.2009.03.007
- Cubero-Pardo, P., Herrón, P. & González-Pérez, F. (2011). Shark reactions to scuba divers in two marine protected areas of the Eastern Tropical Pacific. *Aquatic Conservation: Marine and Freshwater Ecosystems* **21**, 239–246.
- Dale, J. J., Stankus, A. M., Burns, M. S. & Meyer, C. G. (2011). The shark assemblage at French Frigate Shoals atoll, Hawai'i: species composition, abundance and habitat use. *PLoS One* 6, e16962. doi: 10.1371/journal.pone.0016962
- Daly-Engel, T. S., Grubbs, R. D., Holland, K. N., Toonen, R. J. & Bowen, B. W. (2006). Assessment of multiple paternity in single litters from three species of carcharhinid sharks in Hawaii. *Environmental Biology of Fishes* 76, 419–424. doi: 10.1007/s10641-006-9008-5
- DeMartini, E. E., Friedlander, A. M., Sandin, S. A. & Sala, E. (2008). Differences in fish-assemblage structure between fished and unfished atolls in the northern Line Islands, central Pacific. *Marine Ecology Progress Series* 365, 199–215. doi: 10.3354/meps07501
- Dennis, D. M., Milton, D. A., Skewes, T. D., Taranto, T. J. & Haywood, M. D. E. (2005). A rapid assessment of the fin-fish and shark resources on the shallow reefs in the Timor Sea MOU74 Box. *The Beagle, Records of the Museums and Art Galleries of the Northern Territory* 1(Suppl.), 185–198.
- Dicken, M. L. (2014). Socio-economic aspects of the Sodwana Bay scuba diving industry, with a specific focus on sharks. *African Journal of Marine Science* **36**, 39–47. doi: 10.2989/1814232X.2014.893257
- Dudgeon, C. L. & Ovenden, J. R. (2015). The relationship between abundance and genetic effective population size in elasmobranchs: an example from the globally threatened zebra shark *Stegostoma fasciatum* within its protected range. *Conservation Genetics* 16, 1443–1454. doi: 10.1007/s10592-015-0752-y
- Dudgeon, C. L., Feldheim, K., Schick, M. & Ovenden, J. R. (2006). Polymorphic microsatellite loci for the zebra shark *Stegostoma fasciatum*. *Molecular Ecology Notes* 6, 1086–1088. doi: 10.1111/j.1471-8286.2006.01442.x
- Dudgeon, C. L., Noad, M. J. & Lanyon, J. M. (2008). Abundance and demography of a seasonal aggregation of zebra sharks *Stegostoma fasciatum*. *Marine Ecology Progress Series* 368, 269–281. doi: 10.3354/meps07581
- Dudgeon, C. L., Broderick, D. & Ovenden, J. R. (2009). IUCN classification zones concord with, but underestimate, the population genetic structure of the zebra shark *Stegostoma fasciatum* in the Indo-West Pacific. *Molecular Ecology* 18, 248–261. doi: 10.1111/j.1365-294X.2008.04025.x
- Dudgeon, C. L., Blower, D. C., Broderick, D., Giles, J. L., Holmes, B. J., Kashiwagi, T., Krück, N. C., Morgan, J. A. T., Tillett, B. J. & Ovenden, J. R. (2012). A review of the application of molecular genetics for fisheries management and conservation of sharks and rays. *Journal of Fish Biology* 80, 1789–1843. doi: 10.1111/j.1095-8649.2012.03265.x
- Dudgeon, C. L., Lanyon, J. M. & Semmens, J. M. (2013). Seasonality and site fidelity of the zebra shark, *Stegostoma fasciatum*, in southeast Queensland, Australia. *Animal Behaviour* 85, 471–481. doi: 10.1016/j.anbehav.2012.12.013
- Dulvy, N. K., Fowler, S. L., Musick, J. A., Cavanagh, R. D., Kyne, P. M., Harrison, L. R., Carlson, J. K., Davidson, L. N. K., Fordham, S. V. F., Francis, M. P., Pollock, C. M., Simpfendorfer, C. A., Burgess, G. H., Carpenter, K. E., Compagno, J. V., Ebert, D. A., Gibson, C., Heupel, M., Livingstone, S. R., Sanciangco, J. C., Stevens, J. D., Valenti, S. & White, W. T. (2014). Extinction risk and conservation of the world's sharks and rays. *eLife* 3, e00590. doi: 10.7554/eLife.00590

- Espinoza, M., Cappo, M., Heupel, M. R., Tobin, A. J. & Simpfendorfer, C. A. (2014). Quantifying shark distribution patterns and species-habitat associations: implications of marine park zoning. *PLoS One* 9, e106885. doi: 10.1371/journal.pone.0106885
- Espinoza, M., Heupel, M. R., Tobin, A. J. & Simpfendorfer, C. a. (2015a). Residency patterns and movements of grey reef sharks (*Carcharhinus amblyrhynchos*) in semi-isolated coral reef habitats. *Marine Biology* **162**, 343–358. doi: 10.1007/s00227-014-2572-x
- Espinoza, M., Lédée, E. J., Simpfendorfer, C. A., Tobin, A. J. & Heupel, M. R. (2015b). Contrasting movements and connectivity of reef-associated sharks using acoustic telemetry: implications for management (online). *Ecological Applications*(in press). doi: 10.1890/14-2293.1
- Ferreira, L. C., Afonso, A. S., Castilho, P. C. & Hazin, F. H. V. (2013). Habitat use of the nurse shark, *Ginglymostoma cirratum*, off Recife, Northeast Brazil: a combined survey with longline and acoustic telemetry. *Environmental Biology of Fishes* 96, 735–745. doi: 10.1007/s10641-012-0067-5
- Field, I. C., Meekan, M. G., Speed, C. W., White, W. & Bradshaw, C. J. A. (2011). Quantifying movement patterns for shark conservation at remote coral atolls in the Indian Ocean. *Coral Reefs* **30**, 61–71. doi: 10.1007/s00338-010-0699-x
- Fitzpatrick, R., Abrantes, K. G., Seymour, J. & Barnett, A. (2011a). Variation in depth of whitetip reef sharks: does provisioning ecotourism change their behaviour? *Coral Reefs* 30, 569–577. doi: 10.1007/s00338-011-0769-8
- Fitzpatrick, S., Shivji, M. S., Chapman, D. D. & Prödohl, P. A. (2011b). Development and characterization of 10 polymorphic microsatellite loci for the blue shark, *Prionace* glauca, and their cross shark-species amplification. *Conservation Genetics Resources* 3, 523–527. doi: 10.1007/s12686-011-9395-6
- Friedlander, A. M. & DeMartini, E. E. (2002). Contrasts in density, size, and biomass of reef fishes between the northwestern and the main Hawaiian islands: the effects of fishing down apex predators. *Marine Ecology Progress Series* 230, 253–264.
- Friedlander, A. M., Zgliczynski, B. J., Ballesteros, E., Aburto-Oropeza, O., Bolaños, A. & Sala, E. (2012). The shallow-water fish assemblage of Isla del Coco National Park, Costa Rica: structure and patterns in an isolated, predator-dominated ecosystem. *Revista de Biología Tropical* 60, 321–338.
- Furlong-Estrada, E., Tovar-Avila, J. & Rios-Jara, E. (2014). Ecological risk assessment of artisanal capture methods on sharks fished at the entrance of the Gulf of California. *Hidrobiologica* 24, 83–97.
- Galván-Magaña, F., Nienhuis, H. J. & Klimley, A. P. (1989). Seasonal abundance and feeding habits of sharks of the lower Gulf of California, Mexico. *California Fish and Game* 75, 74–84.
- Garla, R. C., Chapman, D. D., Wetherbee, B. M. & Shivji, M. (2006). Movement patterns of young Caribbean reef sharks, *Carcharhinus perezi*, at Fernando de Noronha Archipelago, Brazil: the potential of marine protected areas for conservation of a nursery ground. *Marine Biology* 149, 189–199. doi: 10.1007/s00227-005-0201-4
- Goetze, J. S. & Fullwood, L. A. F. (2013). Fiji's largest marine reserve benefits reef sharks. *Coral Reefs* **32**, 121–125. doi: 10.1007/s00338-012-0970-4
- González-Pérez, F. & Cubero-Pardo, P. (2010). Short-term effects of tourism activities on the behavior of representative fauna on the Galapagos Islands, Ecuador. *Latin American Journal of Aquatic Research* **38**, 493–500. doi: 10.3856/vol38-issue3-fulltext-13
- Goto, T. (2008). Revision of the wobbegong genus *Orectolobus* from Japan, with a redescription of *Orectolobus japonicus* (Elasmobranchii: Orectolobiformes). *Ichthyological Research* 55, 133–140. doi: 10.1007/s10228-007-0033-y
- Graham, N. A. J., Spalding, M. D. & Sheppard, C. R. C. (2010). Reef shark declines in remote atolls highlight the need for multi-faceted conservation action. *Aquatic Conservation: Marine and Freshwater Ecosystems* 20, 543–548. doi: 10.1002/aqc.1116
- Heagney, E. C., Lynch, T. P., Babcock, R. C. & Suthers, I. M. (2007). Pelagic fish assemblages assessed using mid-water baited video: standardising fish counts using bait plume size. *Marine Ecology Progress Series* 350, 255–266. doi: 10.3354/meps07193
- Heist, E. J., Jenkot, J. L., Keeney, D. B., Lane, R. L., Moyer, G. R., Reading, B. J. & Smith, N. L. (2003). Isolation and characterization of polymorphic microsatellite loci

in nurse shark (*Ginglymostoma cirratum*). Molecular Ecology Notes **3**, 59–91. doi: 10.1046/j.1471-8286.2003.00348.x

- Heist, E. J., Carrier, J. C., Pratt, H. L. & Pratt, T. C. (2011). Exact enumeration of sires in the polyandrous nurse shark (*Ginglymostoma cirratum*). Copeia 2011, 539–544. doi: 10.1643/CE-10-165
- Heupel, M. R. & Bennett, M. B. (1998). Observations on the diet and feeding habits of the epaulette shark, *Hemiscyllium ocellatum* (Bonnaterre), on Heron Island Reef, Great Barrier Reef, Australia. *Marine and Freshwater Research* 49, 753–756. doi: 10.1071/MF97026
- Heupel, M. R. & Bennett, M. (2007). Estimating abundance of reef-dwelling sharks: a case study of the epaulette shark, *Hemiscyllium ocellatum* (Elasmobranchii: Hemiscyllidae). *Pacific Science* 61, 383–394. doi: 10.2984/1534-6188(2007)61[383:EAORSA]2.0.CO;2
- Heupel, M. R. & Simpfendorfer, C. A. (2014). Importance of environmental and biological drivers in the presence and space use of a reef-associated shark. *Marine Ecology Progress Series* 496, 47–57.
- Heupel, M. R. & Simpfendorfer, C. A. (2015). Long-term movement patterns of a coral reef predator. *Coral Reefs* 34, 679–691. doi: 10.1007/s00338-015-1272-4
- Heupel, M. R., Williams, A. J., Welch, D. J., Ballagh, a., Mapstone, B. D., Carlos, G., Davies, C. & Simpfendorfer, C. A. (2009). Effects of fishing on tropical reef associated shark populations on the Great Barrier Reef. *Fisheries Research* 95, 350–361. doi: 10.1016/j.fishres.2008.10.005
- Heupel, M. R., Simpfendorfer, C. A. & Fitzpatrick, R. (2010). Large-scale movement and reef fidelity of grey reef sharks. *PLoS One* 5, e9650. doi: 10.1371/journal.pone.0009650
- Hisano, M., Connolly, S. R. & Robbins, W. D. (2011). Population growth rates of reef sharks with & without fishing on the Great Barrier Reef: robust estimation with multiple models. *PLoS One* **6**, e25028. doi: 10.1371/journal.pone.0025028
- Hobson, E. S. (1963). Feeding behavior in three species of sharks. Pacific Science 17, 171–194.
- Hoegh-Guldberg, O., Mumby, P. J., Hooten, A. J., Steneck, R. S., Greenfield, P., Gomez, E., Harvell, C. D., Sale, P. F., Edwards, A. J., Caldeira, K., Knowlton, N., Eakin, C. M., Iglesias-Prieto, R., Muthiga, N., Bradbury, R. H., Dubi, A. & Hatziolos, M. E. (2007). Coral reefs under rapid climate change and ocean acidification. *Science* **318**, 1737–1742. doi: 10.1126/science.1152509
- Holland, K. N., Meyer, C. G. & Dagorn, L. C. (2009). Inter-animal telemetry: results from first deployment of acoustic 'business card' tags. *Endangered Species Research* 10, 287–293. doi: 10.3354/esr00226
- Holzwarth, S. R., DeMartini, E. E., Schroeder, R. E., Zgliczynski, B. J. & Laughlin, J. L. (2006). Sharks and jacks in the Northwestern Hawaiian Islands from towed-diver surveys 2000–2003. Atoll Research Bulletin 543, 257–279.
- Hoyt, E. (2014). The role of marine protected areas and sanctuaries. In *Sharks: Conservation, Governance, and Management* (Techera, E. J. & Klein, N., eds), pp. 263–285. New York, NY: Routledge.
- Hussey, N. E., Dudley, S. F. J., McCarthy, I. D., Cliff, G. & Fisk, A. T. (2011). Stable isotope profiles of large marine predators: viable indicators of trophic position, diet, and movement in sharks? *Canadian Journal of Fisheries and Aquatic Sciences* 68, 2029–2045. doi: 10.1139/f2011-115
- Hutchings, J. A., Myers, R. A., García, V. B., Lucifora, L. O. & Kuparinen, A. (2012). Life-history correlates of extinction risk and recovery potential. *Ecological Applications* 22, 1061–1067. doi: 10.1890/11-1313.1
- Huveneers, C., Luo, K., Otway, N. M. & Harcourt, R. G. (2009). Assessing the distribution and relative abundance of wobbegong sharks (Orectolobidae) in New South Wales, Australia, using recreational scuba-divers. *Aquatic Living Resources* 22, 255–264. doi: 10.1051/alr/2009046
- Jackson, J. B., Kirby, M. X., Berger, W. H., Bjorndal, K. a., Botsford, L. W., Bourque, B. J., Bradbury, R. H., Cooke, R., Erlandson, J., Estes, J., Hughe, T. P., Kidwell, S., Langel, C. B., Lenihan, H. S., Pandolfi, J. M., Peterson, C. H., Steneck, R. S., Tegner, M. & Warner, R. R. (2001). Historical overfishing and the recent collapse of coastal ecosystems. *Science* 293, 629–637. doi: 10.1126/science.1059199

- Joshi, K. K., Balachandran, K. & Raje, S. G. (2008). Changes in the shark fishery at Cochin. Journal of the Marine Biological Association of India 50, 103–105.
- Karl, S. A., Castro, A. L. F. & Garla, R. C. (2012). Population genetics of the nurse shark (*Ginglymostoma cirratum*) in the western Atlantic. *Marine Biology* 159, 489–498. doi: 10.1007/s00227-011-1828-y
- Keeney, D. B. & Heist, E. J. (2003). Characterization of microsatellite loci isolated from the blacktip shark and their utility in requiem and hammerhead sharks. *Molecular Ecology Notes* 3, 501–504. doi: 10.1007/s00227-011-1828-y
- Kinney, M. J. & Simpfendorfer, C. A. (2009). Reassessing the value of nursery areas to shark conservation and management. *Conservation Letters* 2, 53–60. doi: 10.1111/j.1755-263X.2008.00046.x
- Kumar, K. V. A., Pravin, P., Meenakumari, B., Khanolkar, P. S. & Baiju, M. V. (2015). Shark bycatch in the experimental tuna longline fishery in Lakshadweep Sea, India. *Journal of Applied Ichthyology* **31**, 301–307. doi: 10.1111/jai.12682
- Last, P. R. & Chidlow, J. A. (2008). Two new wobbegong sharks, *Orectolobus floridus* sp. nov. and *O. parvimaculatus* sp. nov.(Orectolobiformes: Orectolobidae), from southwestern Australia. *Zootaxa* **1673**, 49–67.
- Last, P. R., Chidlow, J. A. & Compagno, L. J. (2006). A new wobbegong shark, *Orectolobus hutchinsi* n. sp. (Orectolobiformes: Orectolobidae) from southwestern Australia. Zootaxa 1239, 35–48.
- Last, P., Pogonoski, J. J. & White, W. T. (2008). Orectolobus reticulatus sp. nov., a new wobbegong shark (Orectolobiformes: Orectolobidae) from the continental shelf of northwestern Australia. In Descriptions of New Australian Chondrichthyans (Last, P., White, W. T. & Pogonoski, J. J., eds), pp. 39–47. Hobart: CSIRO Publishing.
- Lowe, C. G., Wetherbee, B. M. & Meyer, C. G. (2006). Using acoustic telemetry monitoring techniques to quantity movement patterns and site fidelity of sharks and giant trevally around French frigate shoals and midway atoll. *Atoll Research Bulletin* 543, 281–303.
- Luiz, O. J. & Edwards, A. J. (2011). Extinction of a shark population in the Archipelago of Saint Paul's Rocks (equatorial Atlantic) inferred from the historical record. *Biological Conservation* 144, 2873–2881. doi: 10.1016/j.biocon.2011.08.004
- Lyle, J. M. (1986). Mercury and selenium concentrations in sharks from northern Australian waters. *Marine and Freshwater Research* **37**, 309–321.
- Maljković, A. & Côté, I. M. (2011). Effects of tourism-related provisioning on the trophic signatures and movement patterns of an apex predator, the Caribbean reef shark. *Biological Conservation* 144, 859–865. doi: 10.1016/j.biocon.2010.11.019
- Masunaga, G., Kosuge, T., Asai, N. & Ota, H. (2008). Shark predation of sea snakes (Reptilia: Elapidae) in the shallow waters around the Yaeyama Islands of the southern Ryukyus, Japan. *Marine Biodiversity Records* **1**, e96. doi: 10.1017/S1755267207009700
- Matich, P., Kiszka, J. J., Heithaus, M. R., Mourier, J. & Planes, S. (2015). Short-term shifts of stable isotope (δ_{13} C, δ_{15} N) values in juvenile sharks within nursery areas suggest rapid shifts in energy pathways. *Journal of Experimental Marine Biology and Ecology* **465**, 83–91. doi: 10.1016/j.jembe.2015.01.012
- McCauley, D. J., Young, H. S., Dunbar, R. B., Estes, J. A., Semmens, B. X. & Micheli, F. (2012a). Assessing effects of large mobile predators on ecosystem connectivity. *Ecological Applications* 23, 1711–1717. doi: 10.1890/11-1653.1
- McCauley, D. J., McLean, K. A., Bauer, J., Young, H. S. & Micheli, F. (2012b). Evaluating the performance of methods for estimating the abundance of rapidly declining coastal shark populations. *Ecological Applications* 22, 385–392. doi: 10.1890/11-1059.1
- McKibben, J. N. & Nelson, D. R. (1986). Patterns of movement and grouping of gray reef sharks, *Carcharhinus amblyrhynchos*, at Enewetak, Marshall Islands. *Bulletin of Marine Science* 38, 89–110.
- Meneses, T. S., Pereira, C. W. & Santos, F. N. (2011). Pequenos tubarões costeiros capturados por espinhel de fundo operado por embarcação artesanal no litoral de Sergipe. Arquivos de Ciência do Mar 44, 47–52.
- Meyer, C. G., Dale, J. J., Papastamatiou, Y. P., Whitney, N. M. & Holland, K. N. (2009). Seasonal cycles and long-term trends in abundance and species composition of sharks associated with cage diving ecotourism activities in Hawaii. *Environmental Conservation* 36, 104–111. doi: 10.1017/S0376892909990038

- Meyer, C. G., Papastamatiou, Y. P. & Holland, K. N. (2010). A multiple instrument approach to quantifying the movement patterns and habitat use of tiger (*Galeocerdo cuvier*) and Galapagos sharks (*Carcharhinus galapagensis*) at French Frigate Shoals, Hawaii. *Marine Biology* 157, 1857–1868. doi: 10.1007/s00227-010-1457-x
- Momigliano, P., Robbins, W. D., Gardner, M. & Stow, A. (2014). Characterisation of 15 novel microsatellite loci for the grey reef shark (*Carcharhinus amblyrhynchos*). *Conservation Genetics Resources* 6, 661–663. doi: 10.1007/s12686-014-0174-z
- Momigliano, P., Harcourt, R., Robbins, W. D. & Stow, A. (2015). Connectivity in grey reef sharks (*Carcharhinus amblyrhynchos*) determined using empirical and simulated genetic data. *Scientific Reports* 5, 13229. doi: 10.1038/srep13229
- Mourier, J. & Planes, S. (2013). Direct genetic evidence for reproductive philopatry and associated fine-scale migrations in female blacktip reef sharks (*Carcharhinus melanopterus*) in French Polynesia. *Molecular Ecology* **22**, 201–214. doi: 10.1111/mec.12103
- Mourier, J., Vercelloni, J. & Planes, S. (2012). Evidence of social communities in a spatially structured network of a free-ranging shark species. *Animal Behaviour* 83, 389–401. doi: 10.1016/j.anbehav.2011.11.008
- Mourier, J., Mills, S. C. & Planes, S. (2013). Population structure, spatial distribution and life-history traits of blacktip reef sharks *Carcharhinus melanopterus*. *Journal of Fish Biology* 82, 979–993. doi: 10.1111/jfb.12039
- Nadon, M. O., Baum, J. K., Williams, I. D., Mcpherson, J. M., Zgliczynski, B. J., Richards, B. L., Schroeder, R. E. & Brainard, R. E. (2012). Re-creating missing population baselines for pacific reef sharks. *Conservation Biology* 26, 493–503.
- Nageon de Lestang, J. (1999). Management of shark fisheries in the Seychelles. In *Case studies* of the Management of Elasmobranch Fisheries (Shotton, R., ed.), pp. 285–316. FAO Fisheries Technical Paper **378/1**. 10.1111/j.1523-1739.2012.01835.x
- Obura, D., Stone, G., Mangubhai, S., Bailey, S., Yoshinaga, A., Holloway, C. & Barrel, R. (2011). Baseline marine biological surveys of the Phoenix Islands, July 2000. *Atoll Research Bulletin* **589**, 1–62.
- Pandolfi, J. M., Bradbury, R. H., Sala, E., Hughes, T. P., Bjorndal, K. A., Cooke, R. G., McArdle, D., McClenachan, L., Newman, M. J. H., Paredes, G., Warner, R. & Jackson, J. (2003). Global trajectories of the long-term decline of coral reef ecosystems. *Science* **301**, 955–958. doi: 10.1126/science.1085706
- Papastamatiou, Y. P., Wetherbee, B. M., Lowe, C. G. & Crow, G. L. (2006). Distribution and diet of four species of carcharhinid shark in the Hawaiian Islands: evidence for resource partitioning and competitive exclusion. *Marine Ecology Progress Series* 320, 239–251. doi: 10.3354/meps320239
- Papastamatiou, Y. P., Caselle, J. E., Friedlander, a. M. & Lowe, C. G. (2009a). Distribution, size frequency, and sex ratios of blacktip reef sharks *Carcharhinus melanopterus* at Palmyra Atoll: a predator-dominated ecosystem. *Journal of Fish Biology* **75**, 647–654. doi: 10.3354/meps320239
- Papastamatiou, Y. P., Lowe, C. G., Caselle, J. E., Friedlander, A. M. & Caselle, E. (2009b). Scale-dependent effects of habitat on movements and path structure of reef sharks at a predator-dominated atoll. *Ecology* **90**, 996–1008. doi: 10.1890/08-0491.1
- Papastamatiou, Y. P., Friedlander, A. M., Caselle, J. E. & Lowe, C. G. (2010). Long-term movement patterns and trophic ecology of blacktip reef sharks (*Carcharhinus melanopterus*) at Palmyra Atoll. *Journal of Experimental Marine Biology and Ecology* **386**, 94–102. doi: 10.1016/j.jembe.2010.02.009
- Papastamatiou, Y., Meyer, C., Kosaki, R., Wallsgrove, N. & Popp, B. (2015). Movements and foraging of predators associated with mesophotic coral reefs and their potential for linking ecological habitats. *Marine Ecology Progress Series* 521, 155–170. doi: 10.3354/meps11110
- Pikitch, E. K., Chapman, D. D., Babcock, E. a. & Shivji, M. S. (2005). Habitat use and demographic population structure of elasmobranchs at a Caribbean atoll (Glover's Reef, Belize). *Marine Ecology Progress Series* **302**, 187–197. doi: 10.3354/meps302187
- Randall, J. E. (1977). Contribution to the biology of the whitetip reef shark (*Triaenodon obesus*). *Pacific Science* **31**, 143–164.
- Rezzolla, D., Boldrocchi, G. & Storai, T. (2014). Evaluation of a low-cost, non-invasive survey technique to assess the relative abundance, diversity and behaviour of sharks on Sudanese

reefs (southern Red Sea). *Journal of the Marine Biological Association of the United Kingdom* **94**, 599–606. doi: 10.1017/S0025315413001781

- Richards, B. L., Williams, I. D., Nadon, M. O. & Zgliczynski, B. J. (2011). A towed-diver survey method for mesoscale fishery-independent assessment of large-bodied reef fishes. *Bulletin of Marine Science* 87, 55–74. doi: 10.5343/bms.2010.1019
- Richards, B. L., Williams, I. D., Vetter, O. J. & Williams, G. J. (2012). Environmental factors affecting large-bodied coral reef fish assemblages in the Mariana Archipelago. *PLoS One* 7, e31374. doi: 10.1371/journal.pone.0031374
- Rizzari, J. R., Frisch, A. J. & Magnenat, K. A. (2014a). Diversity, abundance, and distribution of reef sharks on outer-shelf reefs of the Great Barrier Reef, Australia. *Marine Biology* 161, 2847–2855. doi: 10.1007/s00227-014-2550-3
- Rizzari, J. R., Frisch, A. J. & Connolly, S. R. (2014b). How robust are estimates of coral reef shark depletion? *Biological Conservation* 176, 39–47. doi: 10.1016/j.biocon.2014.05.003
- Rizzari, J. R., Bergseth, B. J. & Frisch, A. J. (2015). Impact of conservation areas on trophic interactions between apex predators and herbivores on coral reefs. *Conservation Biology* 29, 418–429. doi: 10.1111/cobi.12385
- Robbins, W. D., Hisano, M., Connolly, S. R. & Choat, J. H. (2006). Ongoing collapse of coral-reef shark populations. *Current Biology* 16, 2314–2319. doi: 10.1016/j.cub.2006 .09.044
- Robinson, L. & Sauer, W. H. H. (2013). A first description of the artisanal shark fishery in northern Madagascar: implications for management. *African Journal of Marine Science* 35, 9–15. doi: 10.2989/1814232X.2013.769906
- Rooney, N., McCann, K., Gellner, G. & Moore, J. C. (2006). Structural asymmetry and the stability of diverse food webs. *Nature* **442**, 265–269. doi: 10.1038/nature04887
- Ruppert, J. L. W., Travers, M. J., Smith, L. L., Fortin, M. J. & Meekan, M. G. (2013). Caught in the middle: combined impacts of shark removal and coral loss on the fish communities of coral reefs. *PLoS One* 8, e74648. doi: 10.1371/journal.pone.0074648
- Rutterford, L. A., Simpson, S. D., Jennings, S., Johnson, M. P., Blanchard, J. L., Schön, J. P., Sims, D. W., Tinker, J. & Genner, M. J. (2015). Future fish distributions constrained by depth in warming seas. *Nature Climate Change* 5, 569–574. doi: 10.1038/nclimate2607
- Sale, P. F. (Ed.) (1991). The Ecology of Fishes on Coral Reefs. San Diego, CA: Academic Press.
- Sale, P. F. (Ed.) (2006). *Coral Reef Fishes: Dynamics and Diversity in a Complex Ecosystem*. San Diego, CA: Academic Press.
- Salini, J. P., Blaber, S. J. M. & Brewer, D. T. (1992). Diets of sharks from estuaries and adjacent waters of the north-eastern Gulf of Carpentaria, Australia. *Marine and Freshwater Research* 43, 87–96. doi: 10.1071/MF9920087
- Sandin, S. A., Smith, J. E., DeMartini, E. E., Dinsdale, E. A., Donner, S. D., Friedlander, A. M., Konotchick, T., Malay, M., Maragos, J. E., Obura, D., Pantos, O., Paulay, G., Richie, M., Rohwer, F., Schroeder, R. E., Walsh, S., Jackson, J., Knowlton, N. & Sala, E. (2008). Baselines and degradation of coral reefs in the Northern Line Islands. *PLoS One* 3, e1548. doi: 10.1371/journal.pone.0001548
- Saville, K. J., Lindley, A. M., Maries, E. G., Carrier, J. C. & Pratt, H. L. (2002). Multiple paternity in the nurse shark, *Ginglymostoma cirratum*. *Environmental Biology of Fishes* 63, 347–351. doi: 10.1023/A:1014369011709
- Shawky, A. M. & De Maddalena, A. (2013). Human impacts on the presence of sharks at diving sites of the southern Red Sea, Egypt. *Bollettino del Museo di Storia Naturale di Venezia* 64, 51–62.
- Smale, M. J. (1996). Cephalopods as prey. IV. Fishes. *Philosophical Transactions of the Royal Society B* 351, 1067–1081. doi: 10.1098/rstb.1996.0094
- Smith, W. D., Bizzarro, J. J. & Cailliet, G. M. (2009). The artisanal elasmobranch fishery on the east coast of Baja California, Mexico: characteristics and management considerations. *Ciencias Marinas* 35, 209–236.
- Soler, G. A., Bessudo, S. & Guzmán, A. (2013). Long term monitoring of pelagic fishes at Malpelo Island, Colombia. *Latin American Journal of Conservation* 3, 28–37.
- Speed, C. W., Field, I. C., Meekan, M. G. & Bradshaw, C. J. (2010). Complexities of coastal shark movements and their implications for management. *Marine Ecology Progress Series* 408, 275–293. doi: 10.3354/meps08581

- Speed, C. W., Meekan, M. G., Field, I. C., McMahon, C. R., Stevens, J. D., McGregor, F., Huveneers, C., Berger, Y. & Bradshaw, C. J. A. (2011). Spatial and temporal movement patterns of a multi-species coastal reef shark aggregation. *Marine Ecology Progress Series* 429, 261–275. doi: 10.3354/meps09080
- Speed, C. W., Meekan, M. G., Field, I. C., McMahon, C. R., Abrantes, K. & Bradshaw, C. J. A. (2012). Trophic ecology of reef sharks determined using stable isotopes and telemetry. *Coral Reefs* **31**, 357–367. doi: 10.1007/s00338-011-0850-3
- Speed, C. W., Meekan, M. G., Field, I. C., McMahon, C. R., Harcourt, R. G., Stevens, J. D., Babcock, R. C., Pillans, R. D. & Bradshaw, C. J. A. (2015). Reef shark movements relative to a coastal marine protected area. *Regional Studies in Marine Science* (online). doi: 10.1016/j.rsma.2015.05.002
- Stallings, C. D. (2009). Fishery-independent data reveal negative effect of human population density on Caribbean predatory fish communities. *PLoS One* 4, e5333. doi: 10.1371/journal.pone.0005333.t00
- Stevens, J. D. (1984). Life-history and ecology of sharks at Aldabra Atoll, Indian Ocean. Proceedings of the Royal Society B 222, 79–106. doi: 10.1098/rspb.1984.0050
- Stevens, J. D. & McLoughlin, K. J. (1991). Distribution, size and sex composition, reproductive biology and diet of sharks from northern Australia. *Marine and Freshwater Research* 42, 151–199.
- Stevenson, C., Katz, L. S., Micheli, F., Block, B., Heiman, K. W., Perle, C., Weng, K., Dunbar, R. & Witting, J. (2007). High apex predator biomass on remote Pacific islands. *Coral Reefs* 26, 47–51. doi: 10.1007/s00338-006-0158-x
- Tavares, R. (2009). Fishery biology of the Caribbean reef sharks, *Carcharhinus perezi* (Poey, 1876), in a Caribbean insular platform: Los Roques Archipelago National Park, Venezuela. *Pan-American Journal of Aquatic Sciences* 4, 500–512.
- Teh, L. S. L., Zeller, D., Cabanban, A., Teh, L. C. & Sumaila, U. R. (2007). High apex predator biomass on remote Pacific islands L. Seasonality and historic trends in the reef fisheries of Pulau Banggi, Sabah, Malaysia. *Coral Reefs* 26, 251–263. doi: 10.1007/s00338-006-0182-x
- Tilley, A., López-Angarita, J. & Turner, J. R. (2013). Diet reconstruction and resource partitioning of a Caribbean marine mesopredator using stable isotope Bayesian modelling. *PLoS One* 8, e79560. doi: 10.1371/journal.pone.0079560
- Torres-Herrera, M. R. & Tovar-Avila, J. (2014). Temporal variation of shark catches in the islands and central coast of Nayarit, Mexico, based on official landing statistics. *Hidrobiologica* 24, 99–107.
- Trebilco, R., Baum, J. K., Salomon, A. K. & Dulvy, N. K. (2013). Ecosystem ecology: size-based constraints on the pyramids of life. *Trends in Ecology and Evolution* 28, 423–431. doi: 10.1016/j.tree.2013.03.008
- Vanderklift, M. A., Boschetti, F., Roubertie, C., Pillans, R. D., Haywood, M. D. E. & Babcock, R. C. (2014). Density of reef sharks estimated by applying an agent-based model to video surveys. *Marine Ecology Progress Series* 508, 201–209. doi: 10.3354/meps10813
- Vianna, G. M. S., Meekan, M. G., Pannell, D. J., Marsh, S. P. & Meeuwig, J. J. (2012). Socio-economic value and community benefits from shark-diving tourism in Palau: a sustainable use of reef shark populations. *Biological Conservation* 145, 267–277. doi: 10.1016/j.biocon.2011.11.022
- Vianna, G. M. S., Meekan, M. G., Meeuwig, J. J. & Speed, C. W. (2013). Environmental influences on patterns of vertical movement and site fidelity of grey reef sharks (*Carcharhinus amblyrhynchos*) at aggregation sites. *PLoS One* 8, e60331. doi: 10.1371/journal.pone.0060331
- Vianna, G. M. S., Meekan, M. G., Bornovski, T. H. & Meeuwig, J. J. (2014). Acoustic telemetry validates a citizen science approach for monitoring sharks on coral reefs. *PLoS One* 9, e95565. doi: 10.1371/journal.pone.0095565
- Vignaud, T. M., Clua, E., Mourier, J., Maynard, J. & Planes, S. (2013). Microsatellite analyses of blacktip reef sharks (*Carcharhinus melanopterus*) in a fragmented environment show structured clusters. *PLoS One* 8, e61067. doi: 10.1371/journal.pone.0061067
- Vignaud, T. M., Mourier, J., Maynard, J. A., Leblois, R., Spaet, J. L. Y., Clua, E., Neglia, V. & Planes, S. (2014). Blacktip reef sharks, *Carcharhinus melanopterus*, have high genetic

structure and varying demographic histories in their Indo-Pacific range. *Molecular Ecology* **23**, 5193–5207. doi: 10.1111/mec.12936

- Vincent, A. C., Sadovy de Mitcheson, Y. J., Fowler, S. L. & Lieberman, S. (2014). The role of CITES in the conservation of marine fishes subject to international trade. *Fish and Fisheries* **15**, 563–592. doi: 10.1111/faf.12035
- Ward-Paige, C. A., Mora, C., Lotze, H. K., Pattengill-Semmens, C., McClenachan, L., Arias-Castro, E. & Myers, R. A. (2010). Large-scale absence of sharks on reefs in the greater-Caribbean: a footprint of human pressures. *PLoS One* 5, e11968. doi: 10.1371/journal.pone.0011968
- Wetherbee, B. M., Crow, G. L. & Lowe, C. G. (1997). Distribution, reproduction and diet of the gray shark *Carcharhinus amblyrhynchos* in Hawaii. *Marine Ecology Progress Series* 151, 181–189. doi: 10.3354/meps151181
- White, W. T. (2007). Catch composition and reproductive biology of whaler sharks (Carcharhiniformes: Carcharhinidae) caught by fisheries in Indonesia. *Journal of Fish Biology* 71, 1512–1540. doi: 10.1017/S0025315407058572
- White, W. T. & Sommerville, E. (2010). Elasmobranchs of topical marine ecosystems. In *Sharks and their Relatives*, Vol. II (Carrier, J. C., Musick, J. A. & Heithaus, M. R., eds), pp. 159–239. Boca Raton, FL: CRC Press.
- White, E. R., Myers, M. C., Flemming, J. M. & Baum, J. K. (2015). Shifting elasmobranch community assemblage at Cocos Island –an isolated marine protected area. *Conservation Biology* 29, 1186–1197. doi: 10.1111/cobi.12478
- Whitney, N. M., Pyle, R. L., Holland, K. N. & Barcz, J. T. (2012a). Movements, reproductive seasonality, and fisheries interactions in the whitetip reef shark (*Triaenodon obesus*) from community-contributed photographs. *Environmental Biology of Fishes* 93, 121–136. doi: 10.1007/s10641-011-9897-9
- Whitney, N. M., Robbins, W. D., Schultz, J. K., Bowen, B. W. & Holland, K. N. (2012b). Oceanic dispersal in a sedentary reef shark (*Triaenodon obesus*): genetic evidence for extensive connectivity without a pelagic larval stage. *Journal of Biogeography* **39**, 1144–1156. doi: 10.1111/j.1365-2699.2011.02660.x
- Wiley, T. R. & Simpfendorfer, C. A. (2007). The ecology of elasmobranchs occurring in the Everglades National Park, Florida: implications for conservation and management. *Bulletin of Marine Science* 80, 171–189.
- Williams, I. D., Richards, B. L., Sandin, S. A., Baum, J. K., Schroeder, R. E., Nadon, M. O., Zgliczynski, B., Craig, P., McIlwain, J. L. & Brainard, R. E. (2011). Differences in reef fish assemblages between populated and remote reefs spanning multiple archipelagos across the central and western Pacific. *Journal of Marine Biology* 2011, 1–14. doi: 10.1155/2011/826234
- Zanella, I., López-Garro, A., Golfín-Duarte, G. & Saenz, J. C. (2012). Abundancia, tamaño y estructura poblacional del tiburón punta blanca de arrecife, *Triaenodon obesus* (Carcharhiniformes: Carcharhinidae), en Bahía Chatham, Parque Nacional Isla del Coco, Costa Rica. *Revista De Biologia Tropical* 60, 339–346.
- Zhang, Y., Peimao, C. & Xiaoyun, L. (2006). Relationship between food and food habits for main fish species in the transitional waters around coral reefs in the South China Sea. *Periodical of Ocean University of China* 36, 635–638.

Electronic References

- Bennett, M. B. & Kyne, P. M. (2003). *Hemiscyllium ocellatum. The IUCN Red List of Threatened Species 2015*. Available at http://www.iucnredlist.org/details/41818/0/
- Bennett, M. B., Gordon, I. & Kyne, P. M. (2003). Carcharhinus galapagensis. The IUCN Red List of Threatened Species 2015. Available at http://www.iucnredlist.org/details/41736/0/
- CITES (2015). Convention on International Trade in Endangered Species of Wild Fauna and Flora, Appendices I, II, and III. Available at https://www.cites.org/eng/app/appendices .php/
- Corrigan, S. & Huveneers, C. (2011). Orectolobus reticulatus. The IUCN Red List of Threatened Species 2015. Available at http://www.iucnredlist.org/details/195439/0/

- Dudgeon, C. (2012). *Hemiscyllium michaeli. The IUCN Red List of Threatened Species 2015*. Available at http://www.iucnredlist.org/details/195438/0/
- Froese, R. & Pauly, D. (Eds) (2015). *FishBase Version 04/2015*. Available at http://www. fishbase.org/ (last accessed July 2015).
- Garayzar, C. V. (2006). *Heterodontus mexicanus. The IUCN Red List of Threatened Species* 2015. Available at http://www.iucnredlist.org/details/60235/0/
- Heupel, M. R. (2009). *Hemiscyllium hallstromi. The IUCN Red List of Threatened Species 2015*. Available at http://www.iucnredlist.org/details/39375/0/
- Heupel, M. R. & Kyne, P. M. (2003a). Hemiscyllium hallstromi. The IUCN Red List of Threatened Species 2015. Available at http://www.iucnredlist.org/details/41875/0/
- Heupel, M. R. & Kyne, P. M. (2003b). *Hemiscyllium strahani. The IUCN Red List of Threatened Species 2015.* Available at http://www.iucnredlist.org/details/41819/0/
- Huveneers, C. & McAuley, R. B. (2009a). Orectolobus floridus. The IUCN Red List of Threatened Species 2015. Available at http://www.iucnredlist.org/details/161664/0/
- Huveneers, C. & McAuley, R. B. (2009b). Orectolobus hutchinsi. The IUCN Red List of Threatened Species 2015. Available at http://www.iucnredlist.org/details/42717/0/
- IUCN (2015). IUCN Red List of Threatened Species, Version 2015.2. Available at www. iucnredlist.org (last accessed 30 July 2015).
- Kyne, P. M. & Heupel, M. R. (2011). *Hemiscyllium freycineti. The IUCN Red List of Threatened* Species 2015. Available at http://www.iucnredlist.org/details/199932/0/
- Kyne, P. M., Rivera, F. & Leandro, L. (2004). *Heterodontus quoyi. The IUCN Red List of Threatened Species 2015.* Available at http://www.iucnredlist.org/details/44579/0/
- Moore, A. B. M. (2009). *Chiloscyllium arabicum. The IUCN Red List of Threatened Species* 2015. Available at http://www.iucnredlist.org/details/161426/0/
- Nel, R., Yahya, S., Jiddawi, N. & Semesi, S. (2004). Pseudoginglymostoma brevicaudatum. The IUCN Red List of Threatened Species 2015. Available at http://www.iucnredlist.org/ details/44617/0/
- Pillans, R. (2003a). Nebrius ferrugineus. The IUCN Red List of Threatened Species 2015. Available at http://www.iucnredlist.org/details/41835/0/
- Pillans, R. (2003b). Eucrossorhinus dasypogon. The IUCN Red List of Threatened Species 2015. Available at http://www.iucnredlist.org/details/41873/0/
- Pillans, R. & Simpfendorfer, C. (2003). Stegostoma fasciatum. The IUCN Red List of Threatened Species 2015. Available at http://www.iucnredlist.org/details/41878/0/
- Pillans, R. Medina, E. & Dulvy, N. K. (2009). Carcharhinus albimarginatus. The IUCN Red List of Threatened Species 2015. Available at http://www.iucnredlist.org/details/161526/0/
- Rosa, R. S., Mancini, P., Caldas, J. P. & Graham, R. T. (2006a). Carcharhinus perezi. The IUCN Red List of Threatened Species 2015. Available at http://www.iucnredlist.org/details /60217/0/
- Rosa, R. S., Castro, A. L. F., Furtado, M., Monzini, J. & Grubbs, R. D. (2006b). *Ginglymostoma cirratum. The IUCN Red List of Threatened Species 2015*. Available at http://www.iucnredlist.org/details/60223/0/
- Smale, M. J. (2005). Triaenodon obesus. The IUCN Red List of Threatened Species 2015. Available at http://www.iucnredlist.org/details/39384/0/
- Smale, M. J. (2009). Carcharhinus amblyrhynchos. The IUCN Red List of Threatened Species 2015. Available at http://www.iucnredlist.org/details/39365/0/
- White, W. T. (2003). Atelonycterus marmoratus. The IUCN Red List of Threatened Species 2015. Available at http://www.iucnredlist.org/details/41730/0/